PETROL OFISI A.Ş. DALAMAN TERMINAL DANGEROUS CARGO HANDLING GUIDE



ISSUE DATE: 17.08.2022

(See for the revisions:)

FACILITY MANAGER : TURAN DEMIN

SIGNATURE

SEAL

PETROL OFISI A.S.
Unelan Mh. Libadive Cd. No:82F
Kat 2-3-4 Uskudai / ISTANBUL
Kat 2-3-4 Uskudai / ISTANBUL
Kukmukellefier V.D. 729 001 5043
Ticaret Sicil 110: 456102
www.petrolofisi.com.tr



Doc. No	DLM-TYER-01
Issue Date	17.08.2022
Rev. No / Date	4 / 27.11.2023
Page No	2 of 60

INDEX

1.	INTROD	UCTION6
	1.1	Facility Information Form6
	1.2	Procedures for Dangerous Goods Handled at the Port facility8
2.	RESPON	SIBILITIES8
	2.1	General Responsibilities8
	2.2	Responsibilities of The Cargo Authority9
	2.3	Responsibilities of The Carrier9
	2.4	Responsibilities of The Port Facility Operator9
	2.5	Responsibilities of The Ship's Person10
	2.6 D	angerous Goods Safety Advisor' Responsibilities11
3.	RULES A	ND MEASURES TO BE FOLLOWED & APPLIED BY THE PORT FACILITY13
4. SEGR		CATION OF DANGEROUS CARGOES, TRANSPORTATION, LOADING/UNLOADING, HANDLING, , STACKING AND STORAGE14
	4.1	Classification of dangerous cargoes
	4.2	Packages and packages of dangerous cargoes14
	4.3	Placards, plates, brands and labels for dangerous cargoes
	4.4	Labels and packing groups of dangerous cargoes15
	4.5	Separation tables on the ship and in the port according to the classes of dangerous cargoes16
	4.6	Separation distances and separation terms of dangerous cargoes in warehouse storage 16
5.	HANDBO	OOK ON DANGEROUS CARGOES HANDLED ON THE PORT FACILITY16
6.	PROCED	URES FOR THE OPERATION16
	6.1 Carry	Procedures For Safe Berthing, Mooring, Loading/Discharging, Sheltering Or Anchoring Of Ships ing Dangerous Cargoes Day And Night16
	6.2 And l	Procedures For Additional Measures To Be Taken According To Seasonal Conditions For Loading Unloading Of Dangerous Cargoes
	appa	Procedures on keeping any inflammable, combustible and explosive materials away from ations which cause or are likely to cause sparking and abstaining from operating any tools, ratus or device which cause or are likely to cause sparking in areas where hazardous materials are led, stowed and stored
7.	DOCUM	ENTATION, CONTROL AND REGISTRATION26
	7.1 contr	Procedures regarding the supply and control of all mandatory documents, information, and ol of dangerous cargoes by the relevant persons



Doc. No	DLM-TYER-01
Issue Date	17.08.2022
Rev. No / Date	4 / 27.11.2023
Page No	2 of 60

	facilit	ry area and other relevant information	•
	decla	Procedures regarding to appropriate identification of hazardous substances delivered by, correct use of shipping names of dangerous cargo, certification, packaging, labeling ration, inspection on loading and transport of dangerous cargo in the certified and age, container or cargo unit in a safety way and reporting of inspection results	ng and prope
	7.4	Procedures for obtaining and maintaining a safety data sheet (SDS)	26
	7.5	Procedures for keeping records and statistics of dangerous cargoes	27
	7.6	Information on the Quality Management System	27
8.	EMERGE	NCIES, EMERGENCY PREPAREDNESS AND RESPONSE	27
	8.1 envir	Response procedures for dangerous cargoes that are dangerous for life, property and/oonment and dangerous situations involving dangerous cargoes	
	8.2 Emer	Information On Resource, Capability and Capacity Of The Port Facility Regarding To Respondences	
	8.3	Regulations Related To The The First Aid For Accidents Involving Dangerous Cargoes	28
	8.4	Onsite and Offsite Notifications Required To Be Made In Case Of Emergency	29
	8.5	Procedures for Reporting Accidents	29
	8.6	Coordination, support and cooperation method with official authorities	29
	8.7 In Cas	Emergency Evacuation Plan For The Evacuation Of The Ship And Vessels From The Port I se Of Emergency	•
	8.8 Conta	Procedures for The Handling and Disposal Of Damaged Dangerous Cargoes And Waste	
	8.9	Emergency Drills and Their Records	34
	8.10	Information on Fire Protection Systems	34
	8.11 Syste	Procedures for Approval, Inspection, Testing, Maintenance and Availability Of Fire Prot ms 34	ection
	8.12	Precautions To Be Taken In Case Of Failure On Fire Protection Systems	35
	8.13	Other risk control equipment	35
9.	OCCUPA	TIONAL HEALTH AND SAFETY	35
	9.1	Occupational Health And Safety Measures	35
	9.2	Information on Personal Protective Clothing and Procedures for Their Use	39
	9.3	Closed Area Entry Permit Precautions and Procedures	40
10.	OTHER N	MATTERS	42
	10.1	Validity of Dangerous Cargo Conformity Certificate	42



Doc. No	DLM-TYER-01
Issue Date	17.08.2022
Rev. No / Date	4 / 27.11.2023
Page No	2 of 60

10.2	Tasks defined for Dangerous Goods Safety Advisor	42
10.3 Road	Matters for Those Carrying Dangerous Cargoes That Will Arrive/Leave The 42	Port facility By
10.4	Matters for those carrying dangerous cargoes that will arrive/leave the po 42	rt facility by sea
10.5	Additional matters to be added by the port facility	43
NINIEYES		46



Doc. No	DLM-TYER-01
Issue Date	17.08.2022
Rev. No / Date	4 / 27.11.2023
Page No	2 of 60

REVISION PAGE

Sequence		Content of the		Revision Responsible	
No.	Rev. No	Revision	Revision date	Name and surname	Signature
1	1	Load handling capacity of the facility	02.11.2023	Eda Aslan	Eht
2	2	Emergency Contact Points and Contact Information	02.11.2023	Eda Aslan	Edit
3	3	Emergency response equipment against marine pollution	27.11.2023	Eda Aslan	Edd
4	4	Facility Information Form	27.11.2023	Eda Aslan	EM
5					
6					
7					
8					
9					
10					
11					
12					
13					
14					
15					



Doc. No		DLM-TYER-01
	Issue Date	17.08.2022
	Rev. No / Date	4 / 27.11.2023
	Page No	2 of 60

1. INTRODUCTION

The purpose of this Dangerous Goods Handling Guide is; to reveal the procedures and principles determined for the safe handling of dangerous goods in a general framework, to explain the main lines of the measures to be taken in order to ensure the safety of life, property and environment in case of emergency that may occur at the port facility.

1.1 Facility Information Form

1.	Title of The Facility Operator	PETROL OFİSİ A.Ş.	
2.	Contact details of the facility operator (address, telephone, fax, e-mail and web page)	Ünalan, Libadiye Avenue. No:82-F 34700 Üsküdar/İstanbul Tel: 0216 275 30 00 Fax: 0212 329 18 88 E-mail: info@poas.com.tr Web: www.petrolofisi.com.tr	
3.	Facility name	PETROL OFİSİ DALAMAN TERMINAL	
4.	The Province where the facility is located	MUĞLA	
5.	Contact information of the facility (address, telephone, fax, e-mail and web page)	Ege Neighborhood., Dalaman airport Petrol Ofisi A.Ş Aır Supply Dırectorate Dalaman / Muğla Tel: 0252 792 52 46 Faks: 0252 792 52 47	
6.	Geographical region of the facility	Mediterranian Region	
7.	Port Authority and contact details of the facility	Göcek Port Authority Address: Göcek Neighborhood İskele St. No:3/1 Fethiye/MUĞLA Tel: 0 252 645 23 93 Faks: 0 252 645 26 36 e-mail: gocek.liman@uab.gov.tr	
8.	The Municipality to which the Facility is Affiliated and its Contact Details	Dalaman Municipality Address: Karaçalı Neighborhood Atatürk St. No:96- 48870 Dalaman / MUĞLA Tel: 0 252 692 2010 Faks: 0 252 692 2015 e-mail: info@dalaman.bel.tr	
9.	Name of Free Zone or Organized Industrial Zone where the facility is located	-	
10.	Validity date of Port facility Operation Permit/Temporary Operation Permit	20.12.2023	
11.	Facility activity status	Own load and Own load () 3rd Party ()	
12.	Name and surname of the facility manager, contact details (phone, fax, e-mail)	Turan Demir (Terminal Manager) Ege Neighborhood., Dalaman airport Petrol Ofisi A.Ş Aır Supply Dırectorate Dalaman/ Muğla Tel: 0553 668 78 49 E-mail: tdemir@petrolofisi.com.tr	
13.	Name and surname, contact details (phone, fax, e-mail) of the dangerous cargoes operations officer of the facility	- •	



Doc. No	DLM-TYER-01
Issue Date	17.08.2022
Rev. No / Date	4 / 27.11.2023
Page No	2 of 60

		T
		Tel 0505 834 92 93
		Tel: 0252 792 52 46
		Faks: 0252 792 52 47
		E-mail: agoncu@petrolofisi.com.tr
	Name and surname of the Dangerous	Doğan DOĞANER
14.	Cargoes Safety Advisor of the facility,	Tel: 0507 967 60 09
	contact details (phone, fax, e-mail)	E-mail: info@tmgddanismanlik.com
15.	Marine securinetes of the facility	36 o 41'22"N-28 o 46'39"E
15.	Marine coordinates of the facility	36 o 41'23"N-28 o 46'45"E
		MARPOL ANNEX I
	Types of dangerous cargoes handled at the	
4.0	facility (Loads within the scope of MARPOL	
16.	Annex-I, IMDG Code, IBC Code, IGC Code,	
	IMSBC Code, Grain Code, TDC Code,	
	asphalt/bitumen and scrap loads)	
	Dangerous cargoes handled at the facility	
	(loads other than IMDG Code, among the	MARPOL ANNEX I
	cargo types in Article 16, will be written	Jet A-1- UN 1863 (seaway)
17.	separately. Additional cargo request will be	
	sent to the port authority with Annex-1	
	form. It will be added to TYER when	
	appropriate)	
18.	Classes for cargoes handled, subject to	Class 2 LIN 1962 ELIEL AVIATION TURDINE ENGINE (seaway)
10.	IMDG Code	Class 3 UN 1863 FUEL, AVIATION, TURBINE ENGINE (seaway)
19.	Groups in characteristic table for handled	
13.	cargoes subject to IMSBC Code	
20.	Types of ships that can approach the facility	FUEL TANKERS
21.	Distance of the facility to the main road	50 m
21.	(kilometers)	30111
	The distance of the facility to the railway	
22.	(kilometers) or the railway connection	No
	(Yes/No)	
23.	Name of the nearest airport and its	100m- Dalaman Airport
23.	distance from the facility (kilometers)	10011 Buluman Airport
24.	Load handling capacity of the facility	125.000 tonnes/year
24.	(Ton/Year;TEU/Year;Vehicle/Year)	
25	Whether scrap handling is done at the	
25.	facility	-
26.	Is there a border gate? (Yes No)	No
27.	Is there a Custom area? (Yes No)	No
28.	Cargo handling equipment and capacities	Storage Tanks, Pumps, Pipelines, Flexi hoses etc.
29.	Storage tank capacity (m3)	11.055 m³
		11.000
30.	Open storage area (m2)	No
31.	Semi-closed storage area (m2)	No
32.	Closed storage area (m2)	No
~ 		



Doc. No	DLM-TYER-01
Issue Date	17.08.2022
Rev. No / Date	4 / 27.11.2023
Page No	2 of 60

33.		Determined fumigation a	fumigation and/or dearea (m2)	e-	-					
34.		Name/title contact details of pilotage and tugboat services provider		tage and	Pilotage service is taken from Pilots of Göcek Port Authority.Sin dangerous goods acceptance works are carried out with the sa 2.000 DWT ship, there is no tugboat service obligation. However cases where service is obligatory, service is obtained fr Marmaris Port management.					ame r, in
35.		Has a Securi	ty Plan been created?	? (Yes No)	Υ	′ES				
						Wa	aste Type		Capacity (m ³)	
		te Reception	Facility capacity			Slop		-		
36.		· ·	will be arranged sep	-		Bilge		-		
30.		according to the wastes accepted by the		by the		Sludge		-		
		facility)				Waste Oil	Tank	-		
					Rubbsih -					
37.	7. Dock/pier etc. properties of fields		Т	here are 2	buoys.					
Dock Pier I	,	Height (meter)	Width (meter)		Maximum water depth (meters)		Minimum v depth (meters)	vater	Longest Ship Tonnage an Length DWT/GRET/Mete	
1		-	-	13			11		10.000 – 130 mt	
2		-	-	13			11		10.000 – 130 mt	
	Pip	ipeline Name (If Available) Nun (p			oer ce)	Length (mete	er)	Diameter of (inch)		
1	Sea	bed pipelin	e				446		7 x 8= 56 m 8" şlank pickaxe 360 m 10" mo pipes	etal
2	Lan	nd area pipeline		1		5.983		10" metal pipes		

1.2 Procedures for Dangerous Goods Handled at the Port facility

Operational handling procedures of all cargoes handled at the Port facility have been prepared as separate documents within the scope of the quality management system.

2. **RESPONSIBILITIES**

2.1 General Responsibilities

The general responsibilities of all parties involved in the transport of dangerous goods are as follows:

a) All parties engaged in the transport of dangerous cargoes have to take all necessary measures to carry out the transportation in a safe, secure and environmentally friendly manner, to prevent accidents and to minimize the damage in case of an accident.



Doc. No	DLM-TYER-01
Issue Date	17.08.2022
Rev. No / Date	4 / 27.11.2023
Page No	2 of 60

- b) The EmS Guide which includes Emergency Response Methods and Emergency Schedules for Ships Carrying Dangerous Cargoes in emergencies such as fire, leakage, spillage that occur during the transportation of dangerous cargoes should be used.
- c) The Medical First Aid Guide (MFAG) in the IMDG Code annex is used in order to provide the necessary medical first aid for the people affected by the damages of dangerous cargoes and the health problems caused by the accidents involving these cargoes.

2.2 Responsibilities of The Cargo Authority

Responsibilities of the cargo person are as follows:

- a) To prepare and has all mandatory documents, information and documents related to dangerous cargoes prepared and ensures that these documents are present with the cargo during the transportation activity.
- b) To provide classification, definition, packaging, marking, labeling and placarding of dangerous cargoes, in accordance with the legislation, if possible, according to their type.
- c) To ensure that dangerous cargoes are safely loaded, stacked, securely fastened, transported and unloaded to the packaging and cargo transport unit, whichever is possible, in accordance with the approved and rules, according to the type of load.

2.3 Responsibilities of The Carrier

Responsibilities of the carrier are as follows:

- a) To prepare and has the mandatory documents, information and documents related to dangerous cargoes prepared and ensures that these documents are present with the cargo during the transportation activity.
- b) To provide classification, packaging, marking, labeling and placarding of dangerous cargoes in accordance with their type.
- c) To ensure that dangerous cargoes are loaded, stacked and securely fastened to approved packaging and cargo transport units in accordance with the rules and safely.

2.4 Responsibilities of The Port Facility Operator:

Responsibilities of the port facility operator are as follows:

- a) Not to berth the ships carrying dangerous cargoes without the permission of the port authority.
- b) To provide written information within the scope of facility rules, cargo handling rules and relevant legislation to the ship that will dock at its facility.
- c) Not to handle dangerous cargoes for which it has not received a handling permit from the administration, and not to make the ships that will berth suffer by planning in this context.
- d) To request mandatory documents, information and documents related to dangerous cargoes from the person concerned and ensures that they are included with the cargo. In case the relevant documents, information and documents cannot be provided by the cargo person, it is not obliged to accept or handle the dangerous cargo at its facility.
- e) To carry out the loading or unloading operation according to the agreement to be reached by sharing all the data that may be required according to the characteristics of the cargo with the ship's person. The ship does not make any changes in the operation without the knowledge of the person concerned



Doc. No		DLM-TYER-01
Issue Date		17.08.2022
	Rev. No / Date	4 / 27.11.2023
	Page No	2 of 60

- f) To determine the working limits by taking into account the safe working capacity of the facility and the weather forecasts, and takes the necessary measures to ensure that the ship is safely moored at the pier and handling.
- g) To control the transport documents containing information that the dangerous cargoes coming to the facility are classified, packaged, marked, labeled, plated and loaded safely to the cargo transport unit.
- h) To ensure that the personnel involved in the handling of dangerous cargoes and the planning of this handling are certified by receiving the necessary training, and does not assign the personnel without documents to these operations.
- i) To ensure that the dangerous cargoes handling equipment in its facility is in working condition and that the relevant personnel are trained and documented on the use of these equipment.
- j) To ensure that the personnel use personal protective equipment suitable for the physical and chemical properties of the dangerous cargo by taking occupational safety measures at the port facility.
- k) To perform activities related to dangerous cargoes at piers, piers and warehouses established in accordance with these works.
- I) To equip the piers and piers reserved for ships that will load or unload dangerous liquid bulk cargoes with appropriate installations and equipment for this work.
- m) To keep the updated list of all dangerous cargoes in the closed and open areas of the ships berthed at its facility and gives this information to the relevant parties upon request.
- n) To notify the port authority of the instant risk posed by the dangerous cargoes that it handles or temporarily stores in its facility and the measures it takes for it.
- o) To notify the port authority of the accidents related to dangerous cargoes, including the accidents at the entrance to closed areas.
- p) To provide the necessary support and cooperation in the controls and inspections carried out by the Administration and the port authority.
- q) To ensure that Class 1 (except Class 1 Compatibility Group 1.4 S), Class 6.2 and Class 7 dangerous cargoes that are not allowed to be temporarily stored are transported out of the port facility as soon as possible, without waiting, and applies to the Administration for permission in cases where it is necessary to wait.
- r) To take fire, environment and other safety measures in accordance with the class of dangerous cargo in the temporary warehouses and storage area in accordance with the separation and stacking rules of the cargo transport units where dangerous cargoes are transported. It keeps fire extinguishing systems and first aid units ready for use at any time in the areas where dangerous cargoes are handled and makes the necessary controls periodically.
- s) To get permission from the port authority before the hot working works and operations to be carried out in the areas where dangerous cargoes are handled and temporarily stored.
- t) To prepare an emergency evacuation plan for the evacuation of ships from coastal facilities in case of emergency and submits it to the port authority and informs the relevant people about the plan approved by the port authority.
- u) To ensure the internal loading of the cargo transport units in accordance with the loading safety rules in its facility.

2.5 Responsibilities of The Ship's Person

Responsibilities of ship owners are as follows:



Doc. No	DLM-TYER-01
Issue Date	17.08.2022
Rev. No / Date	4 / 27.11.2023
Page No	2 of 60

- a) To ensure that the cargo to be carried by the vessel is certified as suitable for transportation and that the cargo holds, cargo tanks and cargo handling equipment are suitable for cargo transportation.
- b) To request all mandatory documents, information and documents related to dangerous cargoes from the cargo person and ensures that they are present with the cargo during the transportation activity.
- c) To ensure that the documents, information and documents required to be found on the ship regarding dangerous cargoes within the scope of legislation and international conventions are appropriate and upto-date.
- d) To control the transport documents containing information that the cargo transport units loaded on the ship are appropriately marked, plated and loaded safely.
- e) To inform the relevant ship personnel on the risks of dangerous cargoes, safety procedures, safety and emergency measures, response methods and similar issues.
- f) To keep up-to-date lists of all dangerous cargoes on board and declares them to the relevant parties upon request.
- g) To ensure that the loading program, if any, is approved and documented and kept in working condition.
- h) To notify the port authority and the port facility about the instant risk posed by the dangerous cargoes on the ship berthing to the port facility and the measures taken for it.
- i) In case of leakage in the dangerous cargo or if such a possibility exists, it does not accept the dangerous cargo to be carried.
- j) To notify the port authority of the dangerous cargo accidents that occur on his ship while navigating or at the port facility.
- k) To provide the necessary support and cooperation in the controls and inspections carried out by the Administration and the port authority.
- I) To do not accept to carry dangerous cargoes that are not included in the ship certificates issued by the relevant institutions and organizations.
- m) To ensure that the people of the ship involved in the handling of dangerous cargoes use personal protective equipment suitable for the physical and chemical properties of the cargo.
- n) To provide the requirements regarding the loading safety of the loads loaded on the ships.

2.6 Dangerous Goods Safety Advisor' Responsibilities

Responsibilities of DGSA are as follows:

- To monitor compliance with the requirements for the transport of dangerous cargoes.
- To provide suggestions to the port facility regarding the transportation of dangerous cargoes.
- To prepare an annual report to the port facility on the activities of the port facility operator in the transport of dangerous cargoes.(Annual reports are kept for 5 years and submitted to the administration upon request.)

To control the following applications and methods;

 Control and control results that the dangerous cargoes arriving at the facility are properly identified, the correct shipping names are used, certified, packaged/packaged, labeled and



Doc. No	DLM-TYER-01
Issue Date	17.08.2022
Rev. No / Date	4 / 27.11.2023
Page No	2 of 60

declared, that they are safely loaded and transported in approved and legal packaging, container or cargo transport unit reporting procedures.

- Loading/discharging procedure for handled and temporarily stored dangerous cargoes,
- Whether the port facility takes into account the special requirements regarding the dangerous cargoes transported while purchasing the transport vehicles for the handled dangerous cargoes,
- Control methods of equipment used in the transport, loading and unloading of dangerous cargoes,
- Whether the shore facility employees have received appropriate training, including the changes made in the legislation, and whether these training records have been kept,
- The suitability of emergency methods to be applied in case of an accident or an event that will affect safety during the transportation, loading or unloading of dangerous cargoes,
- Compliance of reports prepared on serious accidents, incidents, or serious violations that occur during the transportation, loading or unloading of dangerous cargoes,
- Determination of the necessary measures against the reoccurrence of accidents, incidents, or serious violations and evaluation of the implementation,
- Subcontractors extent the rules regarding the selection of the parties and the transport of dangerous cargoes are taken into account,
- Determining whether the employees in the transport, handling, storage and loading/unloading
 of dangerous cargoes have detailed information about the operational procedures and
 instructions.
- Appropriateness of the measures taken to be prepared for risks during the transportation, handling, storage and loading/unloading of dangerous cargoes
- Procedures for all mandatory documents, information and documents related to dangerous cargoes.
- Procedures for the safe berthing, mooring, loading/discharging, sheltering or anchoring of ships carrying dangerous cargoes to the shore facility day and night.
- Procedures for additional measures to be taken according to seasonal conditions for the loading, unloading and limbo operations of dangerous cargoes.
- Procedures for fumigation, gas measurement and degassing operations. Procedures for keeping records and statistics of dangerous cargoes,
- The accuracy of the issues regarding the possibility, capability and capacity of the port facility to respond to emergencies,
- Appropriateness of the regulations for the first interventions to be made for the accidents involving dangerous cargoes,
- Procedures for handling and disposal of damaged dangerous cargoes and waste contaminated by dangerous cargoes,
- Information on personal protective clothing and procedures for using them.

In addition to the IMDG Code, within the scope of dangerous cargoes handled at the port facility, DGSA's should be informed about the IBC Code, IGC Code, IMSBC Code and MARPOL 73/78 applications and generally the dangerous cargoes activities of the port facility. The port facility operator notifies the port



Doc. No	DLM-TYER-01
Issue Date	17.08.2022
Rev. No / Date	4 / 27.11.2023
Page No	2 of 60

facility operator in writing, with the periods agreed between the port facility operator and the port facility operator, on the condition that it does not exceed 6 (six) months, about its evaluations on whether the dangerous cargoes handled at the port facility are handled in accordance with the rules.

DGSA's authorized within the scope of the IMDG Code prepare quarterly reports regarding the responsibilities determined in the Regulation on the Maritime Transport of Dangerous Cargoes and Loading Safety of the coastal facilities they serve, and notify this report to the Administration.

DGSA, with the exception of the coastal facilities that will receive Dangerous Cargo Conformity Certificate (TYUB) for the first time, is present at the port facility during TYUB inspections and actively participates in the inspections.

DGSA prepares the parts of the port facility's guide on dangerous cargo handling and/or temporary storage together with the port facility and checks its accuracy. DGSA's signature is also included in the sections of the guide on dangerous cargoes handling and/or temporary storage.

3. RULES AND MEASURES TO BE FOLLOWED & APPLIED BY THE PORT FACILITY

Port facility operators, who have obtained the Dangerous Goods Conformity Certificate, take the following measures:

- 1) Dangerous cargoes arriving at the terminal are transferred directly to the storage tanks located in the tank area via pipelines and stored without waiting.
- 2) Labels and signs describing the transfer of dangerous goods to storage tanks and dangerous goods on the tanks and information on safety precautions are kept.
- 3) During loading, unloading and storage, it is ensured that the personnel of the port facility, seafarers and other authorized persons in charge of dangerous cargo handling wear protective clothing suitable for the physical and chemical characteristics of the cargo. In this context, it is ensured that the application is carried out within the framework of the procedures specified in the PPE usage map given in Annex -15..
- 4) It is ensured that the persons who will fight the fire in the dangerous cargo handling area are equipped with firefighter equipment and that fire extinguishers, first aid units and equipment are always ready for use. In this context, the activities in question will be carried out within the framework of the Emergency Plan.
- 5) Fire, safety and security measures are taken.
- 6) The control of the provisions of this article is carried out by the port authority, and when any nonconformity is detected, the handling operation is stopped and the nonconformity is eliminated.
- 7) Personnel who do not have the necessary training and certificates according to the Regulation on Training and Authorization in the Scope of the International Code for Dangerous Goods Transported by Sea, are not allowed to work in dangerous goods handling operations and to enter the areas where these operations are carried out.



Doc. No	DLM-TYER-01
Issue Date	17.08.2022
Rev. No / Date	4 / 27.11.2023
Page No	2 of 60

4. CLASSIFICATION OF DANGEROUS CARGOES, TRANSPORTATION, LOADING/UNLOADING, HANDLING, SEGREGATION, STACKING AND STORAGE

4.1 Classification of dangerous cargoes

As explained in IMDG Code Volume 1 Chapter 2, Dangerous Goods Classes and Subdivisions are as follows:

IMDG Code	Danger	Name of The Class
2.0		General
2.1	Class 1	Explosives
2.2	Class 2	Gases
2.3	Class 3	Flammable Liquids
	Class 4.1	Flammable solids, self-reactive substances, polymerizing agents and
2.4	Class 4.1	solid desensitized explosives
2.4	Class 4.2	Substances liable to spontaneous combustion
Class 4.3		Substances which, in contact with water, emit flammable gases
2.5	Class 5.1 Oxidizing substances	
2.3	Class 5.2	Organic Peroxides
2.6	Class 6.1	Toxic substances
2.0	Class 6.2	Infectious substances
2.7	Class 7	Radioactive materials
2.8	Class 8	Corrosive Substances
2.9	Class 9	Miscellaneous dangerous cargoes and objects

Dangerous Goods Classification Table

Dangerous Cargo Subdivisions:

Class 3 Flammable Liquids

- Has a vapor pressure of not more than 300 kPa (3 bar) at 50 °C and is not completely gaseous at 20 °C and standard pressure of 101.3 kPa;
- Flash points are not more than 60 °C

4.2 Packages and packages of dangerous cargoes

There is no packaging in our terminal without wastes.

4.3 Placards, plates, brands and labels for dangerous cargoes

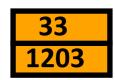
In addition to the existing labels on the tanks to which the dangerous goods coming to the port facility are transferred, they can be plated as shown below within the scope of IMDG Code Sections 5.2 and 5.3.





Doc. No	DLM-TYER-01
Issue Date	17.08.2022
Rev. No / Date	4 / 27.11.2023
Page No	2 of 60









4.4 Labels and packing groups of dangerous cargoes

4.4.1 Placarding and Labeling Of Dangerous Cargoes

The procedures and principles specified in IMDG Code Chapter 5 will be taken into account in the marking of the Dangerous Cargoes that will arrive at the terminal.

Load markings and packaging groups of Diesel, Gasoline and Jet A-1 products and Diesel and Gasoline stored in the terminal are available in the table below..

Cargo	UN No	Shipping Name	P.G.	Label	Handling Information
Diesel	1202	DIESEL FUEL	III	3	Highway
Avgas 100LL	1203	GASOLINE	II	3	Highway
Aviation Fuel(JET A-1)	1863	FUEL, AVIATION, TURBINE ENGINE	III	3	Seaway





Doc. No	DLM-TYER-01
Issue Date	17.08.2022
Rev. No / Date	4 / 27.11.2023
Page No	2 of 60

4.4.2 Packaging Groups

There are Packing (Packaging) Groups (PG) specified in IMDG CODE Section 3.2 for dangerous goods. These groups and their meanings are given below.:

P.G.	DANGER LEVEL
I	Highly Danger
II	Mid level Danger
III	Low Danger

However, there is no packing group for self-reactive substances in Classes 1, 2, 5.2, 6.2, 7 and 4.1, and there is no PG I for Class 9.

4.5 Separation tables on the ship and in the port according to the classes of dangerous cargoes

Since bulk liquid dangerous goods are handled at the terminal, separation tables are not applied.

4.6 Separation distances and separation terms of dangerous cargoes in warehouse storage

Since the ships approaching the terminal handle bulk liquid dangerous goods, separation distances and terms are not applied.

5. HANDBOOK ON DANGEROUS CARGOES HANDLED ON THE PORT FACILITY

The Port facility, which carries out dangerous cargo loading/unloading, handling and temporary storage activities, creates a pocket-sized Dangerous Cargoes Handbook containing the following information in order to contribute to the safe performance of the said activities:

- Dangerous Cargo Classes,
- Packages of Dangerous Cargoes,
- Packaging,
- Labels,
- Signs And Packing Groups,
- Separation Tables on Ship and in Port According to Classes of Dangerous Cargoes,
- Dangerous Cargoes Emergency Response Action Flow Chart
- Emergency Contact Information
- Locations of Emergency Equipment and Instructions for Use
- Port facility Rules and Subjects

The locations of emergency equipment, usage instructions and shore facility rules are prepared in pocket sizes and presented in APPENDIX-10.

6. PROCEDURES FOR THE OPERATION

6.1 Procedures For Safe Berthing, Mooring, Loading/Discharging, Sheltering Or Anchoring Of Ships Carrying Dangerous Cargoes Day And Night

A. Entrance To The Port Facility:

(1) Before entering the Port Area, the captain of a ship carrying dangerous cargoes must ensure below:





Doc. No	DLM-TYER-01
Issue Date	17.08.2022
Rev. No / Date	4 / 27.11.2023
Page No	2 of 60

- a) Should prepare himself and his personnel for the legal and administrative obligations regarding dangerous cargo handling or ships carrying dangerous goods in the port area.
- b) Should check the suitability of his ship in terms of machinery, equipment and equipment...
- c) Should check the possibility of damage or leakage of dangerous cargo and its contents.
- **d)** Should inform the relevant port authority about the unsuitability of machinery, equipment and equipment on his ship, damage or leakage of dangerous cargo, and faults in the protection system that will endanger the environment, property and life.

(2) Safety Shifts:

- a) The ship's captain should establish appropriate navigational watch at the entrance/exit of the port and deck and machinery safety watch during handling.
- **b)** The ship's captain should make arrangements for safe surveillance shifts, and in this context, he should consider all aspects of the issue and the amount of dangerous cargo stored.
- (3) Ship Mooring: Unless otherwise requested by the Port Authority, it must constantly show the appropriate danger signs as long as it is anchored in the port area. While in port;
 - a) For emergencies, the ship with sufficient slack at the fore and aft of the ship should have a spare rope attached to the side of the ship with a thin hand and which can be easily dribbled in an emergency. One end of the tow rope should be extended from the deck to the water level and should be kept free and secured for use in any dangerous situation.
 - **b)** Mooring equipment should be ready to anchor in any emergency.
- (4) The ship's captain must keep the ship's machinery ready at all times for the safety of the ship or the proper storage of the cargo or ship's ballast, and should not allow smoke from any gas or boiler pipes unless permitted by the port authorities.

The ship's captain must provide safe entry and exit between the ship and the shore.

(5) Emergency Procedures:

The ship's captain should;

- Consider the necessary arrangements for safe and quick escape, taking into account the nature of the dangerous cargo and any special situation that may occur on the deck.
- Establish emergency response procedures on board to control/prevent incidents involving dangerous cargo carried or carried on deck, and should also ensure that his officers and personnel are properly trained to perform/achieve such emergency response procedures in the best possible way.
- (6) Emergency Information Procedures

In addition to the information specified in paragraph II-2/15.2.4.2 of the SOLAS contract, the captain of a ship carrying dangerous cargo should keep the following information in the same place:

- a) A list of dangerous goods carried on board
- b) A list of dangerous cargo unloaded at the port area





Doc. No	DLM-TYER-01
Issue Date	17.08.2022
Rev. No / Date	4 / 27.11.2023
Page No	2 of 60

In addition to the emergency response procedures required for the dangerous cargo, the ship's captain should keep the appropriate safety information easily accessible. Such information includes, for example, the Ems Guide (Emergency Response Procedures for Ships Carrying Dangerous Goods), Medical First Aid Guide (MFAG) used in incidents involving dangerous goods, and safety information pages used in connection with the transport document.

(7) Fire Precautions

- a) Areas where smoking is prohibited or smokeable should be determined.
- b) It should be ensured that the areas where smoking is prohibited are hung as picture diagrams in important places in a clearly visible way and that the areas where smoking is free do not pose a danger. (Considering that the transported dangerous cargo is at risk of fire and explosion, it should be taken into account that empty and still containment tanks contain flammable vapors and danger risks.)
- c) The captain of the ship should make sure that the equipment or tools used to check whether there is flammable or explosive in an area or an empty place do not cause fire or explosion.
- **d)** If there is a risk of flammability or explosiveness in an area or an empty place, the ship's master must ensure that the equipment or tools to be used, including any sampling or measurement, are safe portable electrical equipment that can be used in a flammable atmosphere without causing fire or explosion.
- **e)** The captain of the ship should ensure that electrical equipment is not used indiscriminately or accidentally in areas where flammable atmosphere may occur.
- f) The captain of the ship ensures that a fire station that is adequate and appropriately tested for the dangerous cargo on the ship is established and made ready, and that the relevant personnel are trained in firefighting and they do practice and exercises in this regard.

B. Environmental Precautions

The captain of the ship carrying dangerous goods should make sure that every precaution has been taken to prevent the accidental release of the dangerous cargo into the environment.

The captain must ensure that all scrupper holes are well closed and that the absorbent and disposal material is available and appropriately ready for use, taking into account the safety of the ship and its personnel. During the cleaning of the spill area, it should be ensured that appropriate measures are taken for the spilled dangerous substance. In order to prevent the accidental release of dangerous goods to the environment, it is of utmost importance to use well-qualified and trained personnel who have sufficient knowledge of the risks arising from the dangerous cargo carried, and the use of correct and safe response procedures in dangerous goods accidents. Personnel should be regularly trained in the correct and safe use of equipment.

C. Reporting Of Incidents

If an accident has occurred due to the handling of dangerous goods, the personnel responsible for the handling must immediately stop the operation until adequate safety measures are taken.





Doc. No	DLM-TYER-01
Issue Date	17.08.2022
Rev. No / Date	4 / 27.11.2023
Page No	2 of 60

The ship's master should remind the personnel of their obligations to report the accidents that may occur during the handling of dangerous goods to the personnel responsible for the operation and to the port authorities.

D. Port Facility Operator

1) Mooring

- a) Adequate and safe mooring facility (depth and sufficient safe area, etc.)
- b) It should ensure that adequate and safe transportation is established between the ship and the coast.

2) Inspections

When the dangerous cargoes are opened by an authorized personnel for the control of the contents, the port facility operator must ensure that the personnel assigned to open it are aware of the possible dangers that may arise due to the dangerous cargo.

3) Classification, Packaging, Marking, Labeling, Plating and Certification

When the dangerous cargo enters its premises, the port facility operator must ensure that the cargo is a documented/approved cargo in compliance with the IMDG CODE and relevant national/international requirements..

4) Safe Handling and Seperation

The Port facility operator appoints at least one authorized personnel who has sufficient knowledge about the national and international legal requirements for the transport or handling of the dangerous cargo and the separation distances of the unsuitable dangerous cargoes.

5) Emergency Procedures

The port facility operator should ensure that appropriate emergency arrangements are made and bring it to the attention of the relevant parties. These regulations should cover:

- a) Determination of the appropriate Emergency operation point (operation center / unit where the response operation will be managed when the Emergency occurs)
- b) Notifying the accident or emergency to the appropriate emergency services inside or outside the facility, first verbally and then in the format specified in Annex-16,
- c) Notification of the accident or emergency to the port authority or users of the land or sea part of the port area,
- d) Availability of emergency response equipment specified in Annex-14 according to the danger of the dangerous cargo handled,
- e) Coordinated arrangements are made for the release of the ship in any emergency,
- f) Ensure that arrangements are made to ensure safe entry and exit to the Ship and Port Facility at all times





Doc. No	DLM-TYER-01
Issue Date	17.08.2022
Rev. No / Date	4 / 27.11.2023
Page No	2 of 60

6) Emergency Information

The port facility operator should have a list ready including the amount of the dangerous cargo and the shipping name if any, the secondary risk if any, the packing group and the information of the emergency services currently available.

The port facility operator should ensure that emergency response procedures and emergency telephone numbers are posted in tanks or areas where dangerous cargo is transported or handled, or in certain easily visible places.

The port facility operator must clearly mark the fire and spill/leakage fighting equipment and ensure that they are hung in appropriate positions to attract the attention of the concerned.

The shore facility operator must inform the ship's captain of the emergency procedures in effect in the port area.

7) Fire Precautions

The Port Facility Operator must provide the following:

- a) When a ship is at anchor, it should ensure that emergency services are available at all times.
- b) It must be ensured that audible and visible alarms are installed in the port area for emergency uses, in other words, rapid communication with emergency services should be established.
- c) For ships of 500 tons and above, regardless of the year of construction, it must provide the necessary equipment for fire fighting, compatible with ship equipment, within the scope of ship / shore contact regulations in accordance with international standards.
- d) It must be ensured that all areas where dangerous goods are handled are kept clean and dry.
- e) Before the dangerous cargo is handled, the captain of the ship should be informed about the positions of the nearest emergency services that can be called.
- f) It must be ensured that the lighting and other electrical equipment in the area where the dangerous load is located are equipped with materials that are safe against flammable and explosive atmospheres.
- g) The areas where smoking is prohibited must be determined.
- h) It must be ensured that the areas where smoking is prohibited are hung as clearly visible diagrams in important places and that the areas where smoking is free do not pose a danger.

8) Environmental Protection Measures

The Port facility operator ensures that the dangerous cargo is handled in accordance with the requirements of the regulatory authority in the region.

The Port facility operator must ensure that any damaged pipeline or tank carrying dangerous goods is not transported and handled unless the damage is repaired in accordance with the rules of the regulatory authority and it is made suitable and safe for handling in all aspects.





Doc. No	DLM-TYER-01
Issue Date	17.08.2022
Rev. No / Date	4 / 27.11.2023
Page No	2 of 60

During the cleaning of the spill area by the port facility operator, it should be ensured that appropriate measures are taken for the spilled dangerous cargo. In order to prevent the accidental release of dangerous goods to the environment, the use of correct and safe response procedures in dangerous goods accidents by well-qualified and trained personnel who have sufficient knowledge of the risks arising from the dangerous cargo carried is of high importance. Personnel should be regularly trained in the correct and safe use of equipment.

The Port facility operator should have spare large-scale drums, absorbers or cleaning equipment, equipment to prevent the spread of liquid dangerous cargo (discharge inhibitors, absorbers and oil barriers, etc.) available, and the relevant personnel should be regularly trained on the use of correct and safe equipment.

E. General Considerations for Carriage of Bulk Liquid Dangerous Cargoes:

International Safety Guidelines for Oil Tankers and Terminals (ISGOTT) – Current Edition documentation should be particularly noted:

1) Operational and Emergency Information

Ship Captain and terminal operator should have the following information for each dangerous cargo transported or handled within their area of responsibility:

- a) Name of the cargo, UN Number if available, definition of the physical and chemical properties required for environmental safety and handling of the cargo (including its reactivity),
- b) Procedures for load/slop transfer, gas free, inert gases, ballast intake and ballast discharge
- c) Special equipment required for the safe handling of certain loads,
- d) Appropriate emergency response procedures for
 - Precautions to be taken in case of spillage or leakage
 - Countermeasures in case of accidents
 - Firefighting measures and appropriate firefighting communication tools

6.2 Procedures For Additional Measures To Be Taken According To Seasonal Conditions For Loading And Unloading Of Dangerous Cargoes

Petrol Ofisi A.S. Ships arriving at its terminal can berth at the buoys during the daytime. If the port authority deems it necessary on days with weather conditions, it closes the port to ship traffic.

Procedures and instructions for stopping the evacuation, disconnecting the hose connection and leaving the ship from the buoy can be accessed through the POAŞ Integrated Management System.

In case of severe storm warnings, port foremen, technicians and ships are informed.

According to the severity of the storm to come, it is ensured that the ship machinery is always ready for action in the fastest way.

In heavy rainy weather, filling / discharging activities are suspended, taking into account personnel safety.





Doc. No	DLM-TYER-01
Issue Date	17.08.2022
Rev. No / Date	4 / 27.11.2023
Page No	2 of 60

Loading and discharging operations are suspended in case of storms, sudden strong winds and lightning strikes.

In case of snow and icing, port machinery and transfer vehicles are not allowed to operate until the slippery environment is eliminated. When the environment is safe, the vehicles operate at the safest speed.

In case the ship under operation leaves the buoy for compelling reasons before the operation is completed, both the Port Authority and the Customs Directorate are informed.

The relevant procedures are specified in the ship/shore safety checklist.

6.3 Procedures on keeping any inflammable, combustible and explosive materials away from operations which cause or are likely to cause sparking and abstaining from operating any tools, apparatus or device which cause or are likely to cause sparking in areas where hazardous materials are handled, stowed and stored

Before performing a hot work at our facility, the responsible company officer who will perform the hot work shall have a written authorization issued by the port administration to perform this hot work. Such authorization will include details of the hot workplace as well as the safety measures to be followed.

In addition to the security measures required to be taken by the port administration, additional security measures required by the ship and/or interface will be taken, together with the ship and/or interface responsible(s) responsible for the hot work, before starting the hot work.

These additional security measures will include:

Frequency of inspection and re-inspection of local areas and adjacent areas, including testing by approved testing organizations to ensure that areas will remain free and free of flammable and/or explosive atmospheres and that there is no oxygen deficiency;

Removal of dangerous cargoes and other combustible materials from work areas and adjacent areas. Substances to be removed from the said areas; including lime, sludge, sediment and other potentially flammable materials.

Combustible building materials (eg; beams, wooden partitions, floors, doors, wall and ceiling coverings) against accidental ignition.

In order to prevent the spread of flames, sparks and hot particles from work areas to adjacent or other areas; sealing and sealing open pipes, pipe passages, valves, joints, cavities and open parts.

A copy of the hot work authorization and safety precautions will be posted at the entrance to each work area, as well as in the area adjacent to the work area. Authorization and security measures to be taken will be posted in a place where all employees who will take part in the hot work can see it, and this will be clearly understood by the employees.

When performing hot work,

Measures will be taken to ensure that conditions have not changed; and





Doc. No	DLM-TYER-01
Issue Date	17.08.2022
Rev. No / Date	4 / 27.11.2023
Page No	2 of 60

At least one suitable fire extinguisher or other suitable fire extinguishing equipment shall be available for immediate use in the hot workplace.

Upon completion of this work during hot work and for a sufficient period of time after completion, effective fire control shall be carried out in the hot work area as well as in adjacent areas where a hazard from heat transfer may occur.

For additional more detailed information and procedures regarding hot works and processes, the document "International Safety Guidelines for Oil Tankers and Terminals (ISGOTT)" shall be consulted. Permission will be granted for the works to be carried out on the facility and dock in accordance with ISGOTT and the Work Permit Procedure.

The Port Facility Occupational Safety Procedure will also be implemented. Heat treatment is not allowed on the ships berthed to the buoy and during the discharge/loading of these ships.

Ex-proof equipment in accordance with the "Zone Map" specified in the Explosion Protection Document prepared for our operation is used at the buoys and all other locations in our facility.





Doc. No	DLM-TYER-01
Issue Date	17.08.2022
Rev. No / Date	4 / 27.11.2023
Page No	2 of 60

Risk Assessment													
Location of hot worl	k:												
Area / Loca	tion:												
Special access restrict	tions (due to the tas	k										
involving a specific weldi being a hazardous area													
Reason for hot work	(:												
Work activity descrip	tion:												
Likely ignition so	urce	☐ Flame (v	welding, solo	dering, brazing, e	etc)	Spar	rk or slag	(grinding, cu	utting, fr	iction to	ols, wel	ding, etc	:)
type	e(s):	☐ Hot Obje	ect (metal s	urface, plate, etc	:)	Othe	er:		===				606
Hazard identification	n, risk	analysis	and conti	ol measure	selectio	n:						tional pag ow is insu	
Specific Hot Work				ely undertaken batement / risk as					h	Attach documentation & proceed to Section 2 on the			
Issues: (tick appropriate)		reviewed by			occoment.	THE D	con provi	addity propure			ving pag		on the
(иск арргорпаце)		The hot work		ely undertaken l	y personn	el as	per the sp	ecific hot wo	rk		plete the		
Risk Assessment Guid	do	issues detail	ed below.							ASSC	Sament	Delow.	
Step 1 – Consider Consequence			Step 2 - Co	nsider Likelihood			Step 3 -	Calculate Risk					
What are the consequences of the				ikelihood (below) of		ï	1. Take S	tep 1 rating and					
Consider what is the most probab with respect to this work hazard.	ole conse	quence (below)	consequence	e in Step 1 occurring	}.			tep 2 rating and risk score whe				ne matrix	below
with respect to this work nazara.				2000				S = Serious, N		ım, L = L	ow		DOID#.
Futures Multiple fetalities a		and introduce	Almost Certain	Is expected to oc circumstances	cur in most	Î	55550		la a		nsequer		Fut
Extreme Multiple fatalities of Critical Single fatality or p			Likely	Will probably occ	ur at least or	nce	Te A	most Certain	Ins M	Min S	Maj	Crit	Ext
Major Medical treatment			Possible	Event might occu			<u>8</u> Li	kely	M	M	S	Н	Н
Minor First aid treatment Insignificant Incident or near m		be atmost	Unlikely / Rare	Event not expect only in exception				ossible nlikely / Rare	L	M	M	S	S
Insignificant Incident or near m	iss – no t	reauneni	Kale		ar circumstar isequences		_ 0	nikely / Kale	_ 4_		IVI	IVI	9
			- 0	Ins	Min	Maj	Crit	Ext					
			0	ost Certain									
			Like Poss		0 3		-						
				kely / Rare									
Hazard			Control		Persona			Respon				Asses	
(List the hazards relating to th	e work)	(List the co	hazards)	age each of the	v	Vears	5	(List the ro				controls in igh, Seric	
			1538955330					occupation implementi			Me	dium or l	_ow)
								implement	ig the co	nuoisj			
Risk Assessment Pe	erson	nel:								_			
Risk Assessment Complete													
Name:				Employe	er:					Г	Date:		
						225000000			and the second		Date:	America Const	
Name:	Dec 60 Dec 6	3-340-340-3-1-0-0-0-0-0-0-0-0-0-0-0-0-0-0-0-0-0-		Employe	JI.			100 X 100 100 11 1 0 00 100 0 10 10 10 10 10	\$40.040.000 of \$40.000 for \$1.000	L	rate.		





Doc. No	DLM-TYER-01
Issue Date	17.08.2022
Rev. No / Date	4 / 27.11.2023
Page No	2 of 60

As per the method of hot work and location described in Section 1, identify control requirements in the relevant parts below. Cemeral Hoft Work / Ignition Controls	Section 2 - Ho	t Worl	k Perm	nit					7		
Identify those general hot work and general hot work and general hot work and general hot work and general hot work and gription				500 C	equireme	nts in th	e relevant parts below.		88		
general hot work and	General Hot W	ork / I	gnitio	Controls							
work and ginition the hot work area and within 10m (building) fixed location fire extinguishers are not to be neied upon) (controls) cack mast or boards are to be positioned over grind, mesh, florring, grates to catch sparks or slag controls cack mast or boards are to the positioned over grind, mesh, florring, grates to catch sparks or slag controls cack mast or boards are the mast of the hot work where practicable and include surfaces below & above the work area) cacking and the property of the hot work in the property of the hot work in the property of the hot work in the property of the hot work area and use freeproof blankets, catch boards and approved covers as applicable) candidate and provided the work and provided and provided and provided covers as applicable) cacking and provided and provi	Identify those	Yes	NA	Control							
Catch masts or boards are to be positioned over grid-mesh, flooring, grates to catch sparks or stags controls required to be control from the area (consider a 15m area around the hot work where practicable and include surfaces below & above the work area) Caromaschier and fammable materials or fuel sources are required to be cleared from the area (consider a 15m area around the hot work where practicable and include surfaces below & above the work area) Caromaschier and fammable materials or fuel sources are required to be cleared from the area (consider a 15m area and use freproof blankets, catch boards and approved covers as applicable) Caromaschier and for the control of the c	general hot										
Controls required to be cleared from the area required to be cleared from the area required to be cleared from the area concursed in the work where practicable and include surfaces below & above the work area) to be undertaken or consider a 15m area and use freeproof blankets, cath boards and approved covers as applicable undertaken in the considerance of the control of the cont	work and		<u> </u>								
Consider a 15m area around the hot work where practicable and include surfaces below & above the work area undertaken as part of the protection or detection system will require proportion to be taken out of service (approval is required for the impairment and the rise System Log Book is on the filled in - see also BAC Authorisution below, approval contacts include. Consider a 15m area and use freproof blankets, catch boards and approved covers as applicable) Control of the protection of	ignition			Catch mats or boards are to be positione	Catch mats or boards are to be positioned over grid-mesh, flooring, grates to catch sparks or slag						
Drains, cable racks, electrical cables and other healthire sensitive items are to be covered burded. Consider a 15m are and use fireprocol blankets, catch boards and approved covers as applicable) undertaken as part of the saparet when the process of the process of the consideration and primed ready for use (where appropriate for work hostanos outdoors and in areas clear of electrical equipment). A Fire Watcher is required to watch the area during and/or post work to monitor fire risk, sparks, slag, hot objects (consider for work hat as are welding, exyculting or felley to present an ignificant hazard post work, and for work in hazardous areas, in confined spaces, outdoors, in windy conditions; which objects (consider for work hat is are welding, exyculting or likely to present an ignificant hazard post work, and for work in hazardous areas, in confined spaces, outdoors, in windy conditions; which is considered to be undertaken on or adjacent to plant that will require an isolation (such as services, pipes, tanks, pressure vessels). A fixed fire protection or detection system will need to be taken out of service (approval is required for the impairment and the Fire System togeth and the properties of the impairment and the Fire System togeth and the properties of the impairment and the Fire System togeth and the properties of the impairment and the Fire System togeth and the properties of the impairment and the Fire System togeth and the properties of the impairment and the Fire System togeth and the properties of the impairment and the Fire System togeth and the system togeth and the system of the work area will require specific cleaning, purping, surface preparation, or almospheric monitoring during works (as a result of surfaces) and the work area will require pre-work cleaning, stripping, surface preparation, or almospheric monitoring during works (as a result of surfaces) and the surfaces of the work requires specific controls to be implemented to protect gas leads or other sensitive plant items involved											
Consider a 15m area and use freproof blankets, catch boards and approved covers as applicable Unidertalken as part of the hot work. A water hose is to be run to the job location and primed ready for use (where appropriate for work locations outdoors and in areas clear of electrical equipment hot work. (dentify as yes or not applicable) A Fire Watcher is required to watch the area during and/or post work to monitor fire risk, sparks, slag, hot objects (consider for work that is are welding, oxy-cutting or filely to present an ignition hazard post work, and for work in hazardous areas, in confined spaces, outdoors, in windy conditions; minutes Specific Hot Work / Ignitin Controls	The state of the s	П	П						it diodj		
as part of the hot work:		_									
hot work (dentify as yes or not applicable)											
intentity as yes or not applicable) Into objects (consider for work that is are welding, oxy-cutting or likely to present an ignition hazard post work, or not applicable) Into objects (consider for work that is are welding, oxy-cutting or likely to present an ignition hazard post work, or not applicable) Into displace is not into the intention of the intenti	125 T/1813 SD							rick enarl	ve elan		
and for work in hazardous areas, in confined spaces, outdoors, in windy conditions): During Work, and/or Post Work for a time period of minutes						-					
During Work, and/or Post Work for a time period of minutes								izaru post i	voik,		
The bott work is to be undertaken on or adjacent to plant that will require an isolation (such as services, pipes, tanks, pressure vessels) A fixed fire protection or detection system will need to be taken out of service (approval is required for the impairment and the Fire System Log Book is to be filled in – see also BAG Authorisation below; approval contacts include: The work area will require specific cleaning, purging, ventilating or prework atmospheric monitoring (due to fiammable/explosive vapours, duets, liquids or sold residues in the work area / location) The work area will require pre-work cleaning, stripping, surface preparation, or atmospheric monitoring during works (as a result of surface) / contacts and the surface of contacts when he lade or cut) The nature of the work requires specific controls to be implemented to protect gas leads or other sensitive plant items involved in the work involves are-welding whereby specific controls retaining to ensuring electrical safety will be required Additional Hot Work Controls within Confined Spaces In A (Not Applicable) Controls: Yes NA Additional Hot Work Controls within Confined Spaces In A (Not Applicable) Controls: Yes NA Additional Hot Work Controls within Confined Spaces In A (Not Applicable) Controls: Yes NA Additional Hot Work Controls within Confined Spaces In A (Not Applicable) Controls: Contaminants are to be expelled from the space (so that they cannot be recirculated and will not harm other workers) Contaminants are to be expelled from the space (so that they cannot be recirculated and will not harm other workers) As are welding activities are to be suspended for substantial periods, power sources will need to be de-energised, electrodes removed from holders and holders placed so that accidental contact or arcing cannot occur Completion Hot Work Completion Hot Work Signature: Signature: Signature: Date: Time: Approved											
A fixed fire protection or detection system will need to be taken out of service (approval is required for the impairment and the Fire System Log Book is to be filled in – see also BAC Authorisation below, approval contacts include: The work area will require specific cleaning, purging, ventilating or prework atmospheric monitoring (due to fiammabble/explosive vapours, dusts, liquids or solid residues in the work area / location) The work area will require pre-work cleaning, stripping, surface preparation, or atmospheric monitoring during works (as a result of surfaces / coatings that may create harmful emissions when heated or cut) The nature of the work requires specific controls to be implemented to surfaces / coatings that may create harmful emissions when heated or cut) The nature of the work requires specific controls to be implemented to protect gas leads or other sensitive plant items involved in the work The hot work involves are-welding whereby specific controls relating to ensuring electrical safety will be required Additional Hot Work Controls within Confined Spaces NA (Not Applicable) Controls: Yes NA Locate equipment outside the space where practicable (such as gas cylinders, hosses, etc unless involved with respiratory devices) Extraction fan intel is to be located as closes as practicable to the contamination source Contaminants are to be expelled from the space (so that they cannot be recrudated and will not harm other workers) As are-welding activities are to be suspended for substantial periods, power sources will need to be de-energised, electrodes removed from holders and holders placed so that accidental contact or arcing cannot occur As gas welding/cutting activities are to be suspended for substantial periods, power sources will need to be de-energised, electrodes removed from holders and holders placed so that accidental contact or arcing cannot occur As gas welding/cutting activities are to be suspended for substantial periods, power sources will need to be de-energised.					Yes	NA	If Yes, Include Additional Contr	ol Details to	be Used:		
A fixed fire protection or detection system will need to be taken out of service (approval is required for the impairment and the Fire System Log Book is to be filled in – see also BAG Authorisation below, approval contacts include: The work area will require specific cleaning, purging, ventilating or prework atmospheric monitoring (due to flammable/explosive vapours, dusts, liquids or solid residues in the work area / location) The work area will require pre-work cleaning, stripping, surface preparation, or atmospheric monitoring during works (as a result of surfaces / contings that may create harmful emissions when heated or cut) The nature of the work requires specific controls to be implemented to protect gas leads or other sensitive plant items involved in the work The hot work involves arc-welding whereby specific controls retaining to ensuring electrical safety will be required Additional Hot Work Controls within Confined Spaces NA (Not Applicable) Controls: Yes NA Locate equipment outside the space where practicable (such as gas cylinders, hosses, etc unless involved with respiratory devices) Extraction fain inlet is to be located as close as practicable to the contamination source Contaminants are to be expelled from the space (so that they cannot be recirculated and will not harm other workers) As arc-welding activities are to be suspended for substantial periods, power sources will need to be de-energised, electrodes removed from holders and holders placed so that accidental contact or arring cannot occur Completion Hot Work Completion Hot Work Signature: Signature: Date: Time: Approved											
service (approval is required for the impairment and the Fire System Log Book is to be filled in – see also BAC Authorisation below; approval contacts include: The work area will require specific cleaning, purging, ventilating or prework atmospheric monitoring (due to flammable/explosive vapours, dusts, liquids or solid residues in the work area / location.) The work area will require pre-work cleaning, stripping, surface preparation, or atmospheric monitoring during works (as a result of surfaces / coalings that may create harmful emissions when heated or cut) The nature of the work requires specific controls to be implemented to protect gas leads or other sensitive plant items involved in the work The nature of the work requires specific controls to be implemented to protect gas leads or other sensitive plant items involved in the work The hot work involves arc-wedling whereby specific controls relating to ensuring electrical safety will be required Additional Hot Work Controls within Confined Spaces NA (Not Applicable) Controls: Yes NA Locate equipment outside the space where practicable (such as yas cylinders, hoses, ctu cliness involved with respiratory devices) Extraction fan inlet is to be located as close as practicable to the contamination source Contaminants are to be expelled from the space (so that they cannot be recirculated and will not harm other workers) Extraction fan inlet is to be located as close as practicable to the contamination source Contaminants are to be expelled from the space (so that they cannot be recirculated and will not harm other workers) Extraction fan inlet is to be located as close as practicable to the contamination source Controls: Yes NA As as-wellding cutting activities are to be suspended for substantial periods, power sources will need to be de-energised, electrodes removed from holders and holders placed so that accidental contact or arcing cannot occur As gas wellding cutting activities are to be suspended for substantial periods, power sources wi	isolation (such as s	ervices,	pipes, ta	anks, pressure vessels)			A				
service (approval is required for the impairment and the Fire System Log Book is to be filled in – see also BAC Authorisation below; approval contacts include: The work area will require specific cleaning, purging, ventilating or prework atmospheric monitoring (due to flammable/explosive vapours, dusts, liquids or solid residues in the work area / location.) The work area will require pre-work cleaning, stripping, surface preparation, or atmospheric monitoring during works (as a result of surfaces / coalings that may create harmful emissions when heated or cut) The nature of the work requires specific controls to be implemented to protect gas leads or other sensitive plant items involved in the work The nature of the work requires specific controls to be implemented to protect gas leads or other sensitive plant items involved in the work The hot work involves arc-wedling whereby specific controls relating to ensuring electrical safety will be required Additional Hot Work Controls within Confined Spaces NA (Not Applicable) Controls: Yes NA Locate equipment outside the space where practicable (such as yas cylinders, hoses, ctu cliness involved with respiratory devices) Extraction fan inlet is to be located as close as practicable to the contamination source Contaminants are to be expelled from the space (so that they cannot be recirculated and will not harm other workers) Extraction fan inlet is to be located as close as practicable to the contamination source Contaminants are to be expelled from the space (so that they cannot be recirculated and will not harm other workers) Extraction fan inlet is to be located as close as practicable to the contamination source Controls: Yes NA As as-wellding cutting activities are to be suspended for substantial periods, power sources will need to be de-energised, electrodes removed from holders and holders placed so that accidental contact or arcing cannot occur As gas wellding cutting activities are to be suspended for substantial periods, power sources wi											
The work area will require specific cleaning, purging, ventilating or prework atmospheric monitoring (due to flammable/explosive vapours, dusts, liquids or solid residues in the work area? I/cation) The work area will require pre-work cleaning, stripping, surface preparation, or atmospheric monitoring during works (as a result of surfaces? coatings that may create hamful emissions when heated or cut) The nature of the work requires specific controls to be implemented to protect gas leads or other sensitive plant items involved in the work. The hot work involves arc-welding whereby specific controls relating to ensuring electrical safety will be required Additional Hot Work Controls within Confined Spaces Ontrols: Yes NA Locate equipment outside the space where practicable (such as gas cylinders, hoses, etc unless involved with respiratory devices) Extraction fan inlet is to be located as close as practicable to the contamination source Contaminants are to be expelled from the space (so that they cannot be recirculated and will not harm other workers) As arc-welding activities are to be suspended for substantial periods, power sources will need to be de-energised, electrodes removed from holders and holders placed so that accidental contact or arcing cannot occur As gas welding/cutting activities are to be suspended for substantial periods, power sources will need to be de-energised, electrodes removed from holders and holders placed so that accidental contact or arcing cannot occur As gas welding/cutting activities are to be suspended for substantial periods, power sources will need to be de-energised, electrodes removed from holders and holders placed so that accidental contact or arcing cannot occur As gas welding/cutting activities are to be suspended for substantial periods, port and cylinder valves are to be closed with the torch and hose connections removed from the space and depressurised Completion Hot Work In the time of the job is controlled area for at least half an hour. Field is che											
The work area will require specific cleaning, purging, ventilating or prework atmospheric monitoring (due to flammable/explosive vapours, dusts, liquids or solid residues in the work area / location) The work area will require pre-work cleaning, stripping, surface preparation, or atmospheric monitoring during works (as a result of sundaces / coalings that may create harmful emissions when heated or cut) The nature of the work requires specific controls to be implemented to protect gas leads or other sensitive plant items involved in the work The nature of the work requires specific controls to be implemented to protect gas leads or other sensitive plant items involved in the work The hot work involves arc-welding whereby specific controls relating to ensuring electrical safety will be required Additional Hot Work Controls within Confined Spaces NA (Not Applicable) Controls: Yes NA Locate equipment outside the space where practicable (such as gas cyinders, hoses, etc unless involved with respiratory devices) Extraction fan inlet is to be located as close as practicable to the contamination source Contaminants are to be expelled from the space (so that they cannot be recirculated and will not harm other workers) Controls: Yes NA Sarc-welding activities are to be suspended for substantial periods, power sources will need to be de-energised, electrodes removed from holders and holders placed so that accidental contact or arcing cannot occur As gas welding/juctting activities are to be suspended for substantial periods, torch and cylinder valves are to be closed with the torch and hose connections removed from the space and depressurised Completion Hot Work Ontrols: Yes N/A After the end of the job is controlled area for at least half an hour. Permit Request: Name: Signature: Date: Time: Approved											
work atmospheric monitoring (due to flammable/explosive vapours, dusts, liquids or solid residues in the work area will require pre-work cleaning, stripping, surface preparation, or atmospheric monitoring during works (as a result of surfaces / coatings that may create harmful emissions when heated or cut) The nature of the work requires specific respiratory protection to be worn The nature of the work requires specific controls to be implemented to protect gas leads or other sensitive plant items involved in the work The hot work involves arc-welding whereby specific controls relating to ensuring electrical safety will be required Additional Hot Work Controls within Confined Spaces NA (Not Applicable) Controls: Yes NA Locate equipment outside the space where practicable (such as gas cylinders, hoses, etc unless involved with respiratory devices) Extraction fan inlet is to be located as close as practicable to the contaminants are to be expelled from the space (so that they cannot be recirculated and will not harm other workers) As arc-welding activities are to be suspended for substantial periods, power sources will need to be de-energised, electrodes removed from holders and holders placed so that accidental contact or arcing cannot occur As gas welding/cutting activities are to be suspended for substantial periods, torch and cylinder valves are to be closed with the torch and hose connections removed from the space and depressurised Completion Hot Work NA (Not Applicable) Completion Hot Work NA (Not Applicable) Permit Request: Name: Signature: Date: Time: Approved	to be illied in – see	also DA	C Autrio	risation below, approval contacts include.							
work atmospheric monitoring (due to flammable/explosive vapours, dusts, liquids or solid residues in the work area will require pre-work cleaning, stripping, surface preparation, or atmospheric monitoring during works (as a result of surfaces / coatings that may create harmful emissions when heated or cut) The nature of the work requires specific respiratory protection to be worn The nature of the work requires specific controls to be implemented to protect gas leads or other sensitive plant items involved in the work The hot work involves arc-welding whereby specific controls relating to ensuring electrical safety will be required Additional Hot Work Controls within Confined Spaces NA (Not Applicable) Controls: Yes NA Locate equipment outside the space where practicable (such as gas cylinders, hoses, etc unless involved with respiratory devices) Extraction fan inlet is to be located as close as practicable to the contaminants are to be expelled from the space (so that they cannot be recirculated and will not harm other workers) As arc-welding activities are to be suspended for substantial periods, power sources will need to be de-energised, electrodes removed from holders and holders placed so that accidental contact or arcing cannot occur As gas welding/cutting activities are to be suspended for substantial periods, torch and cylinder valves are to be closed with the torch and hose connections removed from the space and depressurised Completion Hot Work NA (Not Applicable) Completion Hot Work NA (Not Applicable) Permit Request: Name: Signature: Date: Time: Approved											
work atmospheric monitoring (due to flammable/explosive vapours, dusts, liquids or solid residues in the work area will require pre-work cleaning, stripping, surface preparation, or atmospheric monitoring during works (as a result of surfaces / coatings that may create harmful emissions when heated or cut) The nature of the work requires specific respiratory protection to be worn The nature of the work requires specific controls to be implemented to protect gas leads or other sensitive plant items involved in the work The hot work involves arc-welding whereby specific controls relating to ensuring electrical safety will be required Additional Hot Work Controls within Confined Spaces NA (Not Applicable) Controls: Yes NA Locate equipment outside the space where practicable (such as gas cylinders, hoses, etc unless involved with respiratory devices) Extraction fan inlet is to be located as close as practicable to the contaminants are to be expelled from the space (so that they cannot be recirculated and will not harm other workers) As arc-welding activities are to be suspended for substantial periods, power sources will need to be de-energised, electrodes removed from holders and holders placed so that accidental contact or arcing cannot occur As gas welding/cutting activities are to be suspended for substantial periods, torch and cylinder valves are to be closed with the torch and hose connections removed from the space and depressurised Completion Hot Work NA (Not Applicable) Completion Hot Work NA (Not Applicable) Permit Request: Name: Signature: Date: Time: Approved											
work atmospheric monitoring (due to flammable/explosive vapours, dusts, liquids or solid residues in the work area will require pre-work cleaning, stripping, surface preparation, or atmospheric monitoring during works (as a result of surfaces / coatings that may create harmful emissions when heated or cut) The nature of the work requires specific respiratory protection to be worn The nature of the work requires specific controls to be implemented to protect gas leads or other sensitive plant items involved in the work The hot work involves arc-welding whereby specific controls relating to ensuring electrical safety will be required Additional Hot Work Controls within Confined Spaces NA (Not Applicable) Controls: Yes NA Locate equipment outside the space where practicable (such as gas cylinders, hoses, etc unless involved with respiratory devices) Extraction fan inlet is to be located as close as practicable to the contaminants are to be expelled from the space (so that they cannot be recirculated and will not harm other workers) As arc-welding activities are to be suspended for substantial periods, power sources will need to be de-energised, electrodes removed from holders and holders placed so that accidental contact or arcing cannot occur As gas welding/cutting activities are to be suspended for substantial periods, torch and cylinder valves are to be closed with the torch and hose connections removed from the space and depressurised Completion Hot Work NA (Not Applicable) Completion Hot Work NA (Not Applicable) Permit Request: Name: Signature: Date: Time: Approved											
work atmospheric monitoring (due to flammable/explosive vapours, dusts, liquids or solid residues in the work area will require pre-work cleaning, stripping, surface preparation, or atmospheric monitoring during works (as a result of surfaces / coatings that may create harmful emissions when heated or cut) The nature of the work requires specific respiratory protection to be worn The nature of the work requires specific controls to be implemented to protect gas leads or other sensitive plant items involved in the work The hot work involves arc-welding whereby specific controls relating to ensuring electrical safety will be required Additional Hot Work Controls within Confined Spaces NA (Not Applicable) Controls: Yes NA Locate equipment outside the space where practicable (such as gas cylinders, hoses, etc unless involved with respiratory devices) Extraction fan inlet is to be located as close as practicable to the contaminants are to be expelled from the space (so that they cannot be recirculated and will not harm other workers) As arc-welding activities are to be suspended for substantial periods, power sources will need to be de-energised, electrodes removed from holders and holders placed so that accidental contact or arcing cannot occur As gas welding/cutting activities are to be suspended for substantial periods, torch and cylinder valves are to be closed with the torch and hose connections removed from the space and depressurised Completion Hot Work NA (Not Applicable) Completion Hot Work NA (Not Applicable) Permit Request: Name: Signature: Date: Time: Approved											
work atmospheric monitoring (due to flammable/explosive vapours, dusts, liquids or solid residues in the work area will require pre-work cleaning, stripping, surface preparation, or atmospheric monitoring during works (as a result of surfaces / coatings that may create harmful emissions when heated or cut) The nature of the work requires specific respiratory protection to be worn The nature of the work requires specific controls to be implemented to protect gas leads or other sensitive plant items involved in the work The hot work involves arc-welding whereby specific controls relating to ensuring electrical safety will be required Additional Hot Work Controls within Confined Spaces NA (Not Applicable) Controls: Yes NA Locate equipment outside the space where practicable (such as gas cylinders, hoses, etc unless involved with respiratory devices) Extraction fan inlet is to be located as close as practicable to the contaminants are to be expelled from the space (so that they cannot be recirculated and will not harm other workers) As arc-welding activities are to be suspended for substantial periods, power sources will need to be de-energised, electrodes removed from holders and holders placed so that accidental contact or arcing cannot occur As gas welding/cutting activities are to be suspended for substantial periods, torch and cylinder valves are to be closed with the torch and hose connections removed from the space and depressurised Completion Hot Work NA (Not Applicable) Completion Hot Work NA (Not Applicable) Permit Request: Name: Signature: Date: Time: Approved	The work area wi	ll requir	e speci	fic cleaning purging ventilating or pre-	П	п					
Iquids or solid residues in the work area / location)											
preparation, or atmospheric monitoring during works (as a result of surfaces / coatings that may create hamful emissions when heated or cut) The nature of the work requires specific respiratory protection to be wom The nature of the work requires specific controls to be implemented to protect gas leads or other sensitive plant items involved in the work The hot work involves arc-welding whereby specific controls relating to ensuring electrical safety will be required Additional Hot Work Controls within Confined Spaces Ontrols: Yes NA Additional Hot Work Controls within Confined Spaces Una (Not Applicable) Controls: Straction fan inlet is to be located as close as practicable (such as gas cylinders, hoses, etc unless involved with respiratory devices) Extraction fan inlet is to be located as close as practicable to the contamination source Contaminants are to be expelled from the space (so that they cannot be recirculated and will not harm other workers) As arc-welding activities are to be suspended for substantial periods, power sources will need to be de-energised, electrodes removed from holders and holders placed so that accidental contact or arcing cannot occur As gas welding/cutting activities are to be suspended for substantial periods, torch and cylinder valves are to be closed with the torch and hose connections removed from the space and depressurised Completion Hot Work NA (Not Applicable) Controls: Yes N/A After the end of the job is controlled area for at least half an hour. There is no need to do control after hot working. Permit Request: Name: Signature: Date: Time: Approved									****		
preparation, or atmospheric monitoring during works (as a result of surfaces / coatings that may create hamful emissions when heated or cut) The nature of the work requires specific respiratory protection to be wom The nature of the work requires specific controls to be implemented to protect gas leads or other sensitive plant items involved in the work The hot work involves arc-welding whereby specific controls relating to ensuring electrical safety will be required Additional Hot Work Controls within Confined Spaces Ontrols: Yes NA Additional Hot Work Controls within Confined Spaces Una (Not Applicable) Controls: Straction fan inlet is to be located as close as practicable (such as gas cylinders, hoses, etc unless involved with respiratory devices) Extraction fan inlet is to be located as close as practicable to the contamination source Contaminants are to be expelled from the space (so that they cannot be recirculated and will not harm other workers) As arc-welding activities are to be suspended for substantial periods, power sources will need to be de-energised, electrodes removed from holders and holders placed so that accidental contact or arcing cannot occur As gas welding/cutting activities are to be suspended for substantial periods, torch and cylinder valves are to be closed with the torch and hose connections removed from the space and depressurised Completion Hot Work NA (Not Applicable) Controls: Yes N/A After the end of the job is controlled area for at least half an hour. There is no need to do control after hot working. Permit Request: Name: Signature: Date: Time: Approved											
Surfaces / coatings that may create harmful emissions when heated or cut) The nature of the work requires specific respiratory protection to be wom protect gas leads or other sensitive plant items involved in the work to the work involves arc-welding whereby specific controls relating to ensuring electrical safety will be required Additional Hot Work Controls within Confined Spaces In NA (Not Applicable) Controls: Yes NA Locate equipment outside the space where practicable (such as gas cylinders, hoses, etc unless involved with respiratory devices) Extraction fan inlet is to be located as close as practicable to the contamination source Contaminants are to be expelled from the space (so that they cannot be recirculated and will not harm other workers) As arc-welding activities are to be suspended for substantial periods, power sources will need to be de-energised, electrodes removed from holders and holders placed so that accidental contact or arcing cannot occur As gas welding/cutting activities are to be suspended for substantial periods, torch and cylinder valves are to be consecutions removed from the space and depressurised Completion Hot Work Controls: Yes NI/A After the end of the job is controlled area for at least half an hour. NA (Not Applicable) NA (Not Applicable)	The work area will require pre-work cleaning, stripping, surface										
The nature of the work requires specific respiratory protection to be worm The nature of the work requires specific controls to be implemented to protect gas leads or other sensitive plant items involved in the work The hot work involves arc-welding whereby specific controls relating to ensuring electrical safety will be required Additional Hot Work Controls within Confined Spaces Ontrols: Yes NA Locate equipment outside the space where practicable (such as gas cylinders, hosse, etc unless involved with respiratory devices) Extraction fan inlet is to be located as close as practicable to the contamination source Contaminants are to be expelled from the space (so that they cannot be recirculated and will not harm other workers) As arc-welding activities are to be suspended for substantial periods, power sources will need to be de-energised, electrodes removed from holders and holders placed so that accidental contact or arcing cannot occur As gas welding/cutting activities are to be suspended for substantial periods, torch and cylinder valves are to be closed with the torch and hose connections removed from the space and depressurised Completion Hot Work NA (Not Applicable) Controls: Yes N/A After the end of the job is controlled area for at least half an hour. Field is checked for at least eight hours and one hour intervals. There is no need to do control after hot working. Permit Request: Name: Signature: Date: Time: Approved						_					
The nature of the work requires specific controls to be implemented to protect gas leads or other sensitive plant items involved in the work The hot work involves arc-welding whereby specific controls relating to ensuring electrical safety will be required Additional Hot Work Controls within Confined Spaces NA (Not Applicable) Controls: Yes NA Locate equipment outside the space where practicable (such as gas cylinders, hoses, etc unless involved with respiratory devices) Extraction fan inlet is to be located as close as practicable to the contamination source Contaminants are to be expelled from the space (so that they cannot be recirculated and will not harm other workers) As arc-welding activities are to be suspended for substantial periods, power sources will need to be de-energised, electrodes removed from holders and holders placed so that accidental contact or arcing cannot occur As gas welding/cutting activities are to be suspended for substantial periods, torch and cylinder valves are to be closed with the torch and hose connections removed from the space and depressurised Completion Hot Work NA (Not Applicable) Completion Hot Work NA (Not Applicable) Completion Hot work NA (Not Applicable) There is no need to do controlled area for at least half an hour. There is no need to do control after hot working. Permit Request: Date: Time:	surfaces / coatings	that may	/ create	harmful emissions when heated or cut)							
protect gas leads or other sensitive plant items involved in the work The hot work involves arc-welding whereby specific controls relating to ensuring electrical safety will be required Additional Hot Work Controls within Confined Spaces Ontrols: Yes NA Locate equipment outside the space where practicable (such as gas cylinders, hoses, etc unless involved with respiratory devices) Extraction fan inlet is to be located as close as practicable to the contamination source Contaminants are to be expelled from the space (so that they cannot be recirculated and will not harm other workers) As arc-welding activities are to be suspended for substantial periods, power sources will need to be de-energised, electrodes removed from holders and holders placed so that accidental contact or arcing cannot occur As gas welding/cutting activities are to be suspended for substantial periods, torch and cylinder valves are to be closed with the torch and hose connections removed from the space and depressurised Completion Hot Work NA (Not Applicable) Completion Hot Work NA (Not Applicable) Controls: Yes N/A After the end of the job is controlled area for at least half an hour. There is no need to do control after hot working. Permit Request: Name: Signature: Date: Time: Approved	The nature of the	work re	equires	specific respiratory protection to be worn							
protect gas leads or other sensitive plant items involved in the work The hot work involves arc-welding whereby specific controls relating to ensuring electrical safety will be required Additional Hot Work Controls within Confined Spaces Ontrols: Yes NA Locate equipment outside the space where practicable (such as gas cylinders, hoses, etc unless involved with respiratory devices) Extraction fan inlet is to be located as close as practicable to the contamination source Contaminants are to be expelled from the space (so that they cannot be recirculated and will not harm other workers) As arc-welding activities are to be suspended for substantial periods, power sources will need to be de-energised, electrodes removed from holders and holders placed so that accidental contact or arcing cannot occur As gas welding/cutting activities are to be suspended for substantial periods, torch and cylinder valves are to be closed with the torch and hose connections removed from the space and depressurised Completion Hot Work NA (Not Applicable) Completion Hot Work NA (Not Applicable) Controls: Yes N/A After the end of the job is controlled area for at least half an hour. There is no need to do control after hot working. Permit Request: Name: Signature: Date: Time: Approved	The nature of the	work re	anuirae	specific controls to be implemented to		п					
The hot work involves arc-welding whereby specific controls relating to ensuring electrical safety will be required Additional Hot Work Controls within Confined Spaces											
ensuring electrical safety will be required Additional Hot Work Controls within Confined Spaces Controls: Locate equipment outside the space where practicable (such as gas cylinders, hoses, etc unless involved with respiratory devices) Extraction fan inlet is to be located as close as practicable to the contamination source Contaminants are to be expelled from the space (so that they cannot be recirculated and will not harm other workers) As arc-welding activities are to be suspended for substantial periods, power sources will need to be de-energised, electrodes removed from holders and holders placed so that accidental contact or arcing cannot occur As gas welding/cutting activities are to be suspended for substantial periods, torch and cylinder valves are to be closed with the torch and hose connections removed from the space and depressurised Completion Hot Work Completion Hot Work NA (Not Applicable) Controls: Yes N/A After the end of the job is controlled area for at least half an hour. Field is checked for at least eight hours and one hour intervals. There is no need to do control after hot working. Permit Request: Name: Signature: Date: Time: Approved						П					
Controls: Ves NA						200					
Controls: Locate equipment outside the space where practicable (such as gas cylinders, hoses, etc unless involved with respiratory devices) Extraction fan inlet is to be located as close as practicable to the contamination source Contaminants are to be expelled from the space (so that they cannot be recirculated and will not harm other workers) As arc-welding activities are to be suspended for substantial periods, power sources will need to be de-energised, electrodes removed from holders placed so that accidental contact or arcing cannot occur As gas welding/cutting activities are to be suspended for substantial periods, torch and cylinder valves are to be closed with the torch and hose connections removed from the space and depressurised Completion Hot Work Controls: Yes N/A After the end of the job is controlled area for at least half an hour. Field is checked for at least eight hours and one hour intervals. There is no need to do control after hot working. Permit Request: Name: Signature: Date: Time:	Additional Hot	Work	Contr	ols within Confined Spaces			□ N/	A (Not Ap	plicable)		
(such as gas cylinders, hoses, etc unless involved with respiratory devices) Extraction fan inlet is to be located as close as practicable to the contamination source Contaminants are to be expelled from the space (so that they cannot be recirculated and will not harm other workers) As arc-welding activities are to be suspended for substantial periods, power sources will need to be de-energised, electrodes removed from holders and holders placed so that accidental contact or arcing cannot occur As gas welding/cutting activities are to be suspended for substantial periods, torch and cylinder valves are to be closed with the torch and hose connections removed from the space and depressurised Completion Hot Work Controls: After the end of the job is controlled area for at least half an hour. Field is checked for at least eight hours and one hour intervals. There is no need to do control after hot working. Permit Request: Name: Signature: Date: Time: Approved	Controls:			*				Yes	NA		
Extraction fan inlet is to be located as close as practicable to the contamination source Contaminants are to be expelled from the space (so that they cannot be recirculated and will not harm other workers) As arc-welding activities are to be suspended for substantial periods, power sources will need to be de-energised, electrodes removed from holders and holders placed so that accidental contact or arcing cannot occur As gas welding/cutting activities are to be suspended for substantial periods, torch and cylinder valves are to be closed with the torch and hose connections removed from the space and depressurised Completion Hot Work Controls: Yes N/A After the end of the job is controlled area for at least half an hour. Field is checked for at least eight hours and one hour intervals. There is no need to do control after hot working. Permit Request: Name: Signature: Date: Time: Approved	Locate equipmen	t outsid	le the s	pace where practicable							
Contaminants are to be expelled from the space (so that they cannot be recirculated and will not harm other workers) As arc-welding activities are to be suspended for substantial periods, power sources will need to be de-energised, electrodes removed from holders and holders placed so that accidental contact or arcing cannot occur As gas welding/cutting activities are to be suspended for substantial periods, torch and cylinder valves are to be closed with the torch and hose connections removed from the space and depressurised Completion Hot Work Controls: Yes N/A After the end of the job is controlled area for at least half an hour. Field is checked for at least eight hours and one hour intervals. There is no need to do control after hot working. Permit Request: Name: Signature: Date: Time:											
As arc-welding activities are to be suspended for substantial periods, power sources will need to be de-energised, electrodes removed from holders and holders placed so that accidental contact or arcing cannot occur As gas welding/cutting activities are to be suspended for substantial periods, torch and cylinder valves are to be closed with the torch and hose connections removed from the space and depressurised Completion Hot Work Controls: Yes N/A After the end of the job is controlled area for at least half an hour. Field is checked for at least eight hours and one hour intervals. There is no need to do control after hot working. Permit Request: Name: Signature: Date: Time: Approved											
electrodes removed from holders and holders placed so that accidental contact or arcing cannot occur As gas welding/cutting activities are to be suspended for substantial periods, torch and cylinder valves are to be closed with the torch and hose connections removed from the space and depressurised Completion Hot Work Controls: After the end of the job is controlled area for at least half an hour. Field is checked for at least eight hours and one hour intervals. There is no need to do control after hot working. Permit Request: Name: Signature: Date: Time:											
As gas welding/cutting activities are to be suspended for substantial periods, torch and cylinder valves are to be closed with the torch and hose connections removed from the space and depressurised Completion Hot Work Controls: Yes N/A After the end of the job is controlled area for at least half an hour. Field is checked for at least eight hours and one hour intervals. There is no need to do control after hot working. Permit Request: Name: Signature: Date: Time: Approved											
closed with the torch and hose connections removed from the space and depressurised Completion Hot Work Controls: After the end of the job is controlled area for at least half an hour. Field is checked for at least eight hours and one hour intervals. There is no need to do control after hot working. Permit Request: Name: Signature: Date: Time:											
Completion Hot Work Controls: After the end of the job is controlled area for at least half an hour. Field is checked for at least eight hours and one hour intervals. There is no need to do control after hot working. Permit Request: Name: Signature: Date: Time: Approved							ylinder valves are to be				
Controls: After the end of the job is controlled area for at least half an hour. Field is checked for at least eight hours and one hour intervals. There is no need to do control after hot working. Permit Request: Name: Signature: Date: Time:			1	connections removed from the space and o	depress	unsed			r iiv		
After the end of the job is controlled area for at least half an hour. Field is checked for at least eight hours and one hour intervals. There is no need to do control after hot working. Permit Request: Name: Signature: Date: Time:		ot Wor	K	500			□ N/				
Field is checked for at least eight hours and one hour intervals. There is no need to do control after hot working. Permit Request: Name: Signature: Date: Time: Approved		S 250 (2020)	.05	75 x 175 x 15 x 15 x 15 x 15 x 15 x 15 x							
There is no need to do control after hot working. Permit Request: Name: Signature: Date: Time: Approved	After the end of the	ne job is	contro	olled area for at least half an hour.							
Permit Request: Name: Signature: Date: Time: Approved	Field is checked t	or at le	ast eigh	nt hours and one hour intervals.							
Name: Signature: Date: Time: Approved	There is no need	to do c	ontrol a	ifter hot working.							
Approved	Permit Reques	t:						8	£1		
Approved											
Approved	Name:			Signature:			Date:	Time:			
	Approved										
Name: Cignature: Date: Time:	Approved								85		
				0: 1			D.L.				





 Doc. No	DLM-TYER-01		
Issue Date	17.08.2022		
Rev. No / Date	4 / 27.11.2023		
Page No	2 of 60		

7. DOCUMENTATION, CONTROL AND REGISTRATION

7.1 Procedures regarding the supply and control of all mandatory documents, information, and control of dangerous cargoes by the relevant persons

Documents related to dangerous cargoes are registered at the facility in accordance with the Ship Berthing Procedure. The documents are checked by the authorities and revised when there is a change related to the relevant process.

The current program is kept up-to-date and controls are made by making use of elements such as the control reminder mechanism, internal audits, and external audits. In particular, safety data sheets for all dangerous cargoes kept in the terminal are also registered on this system.

7.2 Procedures of keeping a regular and accurate current list of all dangerous cargoes in the port facility area and other relevant information

Records of incoming dangerous goods are kept within the framework of the port ship tracking file. In accordance with the warehouse legislation, the products in all tanks have level indicating systems and an automation system where the amounts can be shared with the Customs Directorate. Thanks to this automation system, the amount of product transfer operations made from or to the tanks can be automatically seen on the automation system computers. The data of these automation systems record tank stock movements, transfer transactions, and other tank operation processes with the guide programs where terminal operations are followed in the relevant operating system. Apart from this, the tanks opened for sale, transfer and additive processes are documented in accordance with the procedures established by our company.

7.3 Procedures regarding to appropriate identification of hazardous substances delivered to the facility, correct use of shipping names of dangerous cargo, certification, packaging, labeling and declaration, inspection on loading and transport of dangerous cargo in the certified and proper package, container or cargo unit in a safety way and reporting of inspection results

The Operations Unit checks the accuracy of the following information on the dangerous goods documents issued by the Shipper for the dangerous goods to be accepted to the port in coordination;

- UN Number,
- PSN name (Proper Post Name,
- Class, (with sub-hazards)
- Packaging Group
- Whether it is a Marine Pollutant,
- Additional Information (Ignition degree, viscosity, etc.)
- Where to store in the Port Area

This information is transmitted to the port supervisor, Field Supervisors, Warehouse officers and personnel who need to know, via Terminals / Documents, and the control of the incoming dangerous cargo is ensured.

7.4 Procedures for obtaining and maintaining a safety data sheet (SDS)

In addition to the general measures taken within the scope of dangerous goods activities, a Safety Data



Doc. No	DLM-TYER-01		
Issue Date	17.08.2022		
Rev. No / Date	4 / 27.11.2023		
Page No	2 of 60		

Sheet is requested from the cargo officer regarding every dangerous cargo or dangerous cargo coming from the sea to the port facility or the cargo with dangerous content. It is the general standard for every cargo with dangerous content entering the port facility to have a Safety Data Sheet. Petrol Ofisi Terminal authorities take immediate measures for its storage, transportation and in case of emergency, which are specified in the Safety Data Sheet. Relevant safety data sheets are stored in a digital or physical environment for a minimum of 1 year.

7.5 Procedures for keeping records and statistics of dangerous cargoes

Systemic records of all dangerous cargoes in the dangerous product group at Petrol Ofisi Terminal are recorded on the operating system used. Reports and statistical data can be retrieved from the system as computer data at any time. The terminal's procedures and instructions regarding these can be accessed through the Petrol Ofisi Integrated Management System.

7.6 Information on the Quality Management System

As Petrol Ofisi A.Ş., all of our activities carried out in line with our goals of continuous improvement are carried out in an integrated manner with management systems. Our company has ISO 9001, ISO 14001, ISO 45001 management systems certificates obtained from the relevant authorized certification bodies. The documents mentioned in this guide are numbered and recorded and made available to the relevant persons within the company. Within the scope of these documents, we are subject to internal and external audits at least once a year, and our activities aiming to continuously increase the importance we attach to human and environmental health and our stakeholder satisfaction are continued.

8. EMERGENCIES, EMERGENCY PREPAREDNESS AND RESPONSE

8.1 Response procedures for dangerous cargoes that are dangerous for life, property and/or environment and dangerous situations involving dangerous cargoes

The emergency plan(s) will always be in effect. The emergency plan(s) covers the following topics:

- Scope and relationships with other plans
- Dangerous goods in the terminal area
- Rules and responsibilities
- Types of emergency
 - > Facility, Site, Cargo Fires
 - Explosion
 - Accident and injury
 - > Natural disasters such as earthquakes
 - Adverse weather conditions such as storms
 - Leakage or spillage of dangerous goods
 - Marine pollution (For example: oil/fuel leakage)
 - Power outage
 - Ship fires
- Emergency response procedures
- Types of post-emergency response management
- Training and drills



Doc. No	DLM-TYER-01		
Issue Date	17.08.2022		
Rev. No / Date	4 / 27.11.2023		
Page No	2 of 60		

- Emergency response plan management
- Coordination with external parties and related parties

8.2 Information On Resource, Capability and Capacity Of The Port Facility Regarding To Respond To Emergencies

The possibility of responding to emergencies that may be encountered during 24 hours is limited by the technical possibilities and manpower of the facility. In natural disasters or in emergencies where the facilities of the facility may be insufficient, public or other private sector facilities are utilized. The facilities to be used in case of fire are as in the emergency plan, and the equipment to be used in case of spillage is as in Annex-14.

There is a 700 m³ water tank in the terminal against a possible fire hazard. This Tank is associated with the entire facility with fire pipelines, and there is a chance to intervene in a possible fire with 3 fire pumps, a ring system on the tank or hydrants. If it is necessary to respond to the fire with extinguishing foam, our fire line should also participate with foam tanks. Fire drills are held at least 3 times a year, and at least 1 of them is jointly held with neighboring facilities.

There are fire extinguishers around the entire facility, and there is a type of fire extinguisher suitable for the exit point of the fire and the intervention method.

There is an automation security system in the terminal for stopping the operations in case of an emergency.

All in-plant transfer operations stop when emergency buttons are pressed. Thanks to the detectors in the terminal (Gas Detector - Flame Detector - Smoke Detector - Liquid detector), a possible dangerous situation is detected in advance and a chance for intervention is created.

There is one emergency container in the terminal and there are professional firefighter clothes, aluminized fire suit and fire equipment. The terminal has enough absorbent pads against fuel spills, barriers for spills at sea, skimmers, and other spill response equipment. Apart from this, terminal receives continuous service from Martı (Seagull) within the scope of combating spills and with this company mandatory spill drills are being conducted.

8.3 Regulations Related To The The First Aid For Accidents Involving Dangerous Cargoes

In any accident or incident, the following rules will be observed:

- When the injury is caused by any dangerous cargo, first aid measures written in Section 4 of the Safety Data Sheet of the exposed dangerous cargo should be applied. At the same time, the toxicological effects of the substance in Chapter 11 should be considered.
- When any person is injured, first aid rules are applied according to the nature of the substance or a health personnel who can provide the closest first aid is called, but the injured person is definitely not moved if it is not necessary.
- The person who will respond to the injured must use appropriate personal protective clothing and



Doc. No	DLM-TYER-01		
Issue Date	17.08.2022		
Rev. No / Date	4 / 27.11.2023		
Page No	2 of 60		

equipment in order not to be affected by the environmental conditions. If the injured person is affected by the environment (toxic gas, airless or smoky environment) by persons with appropriate protective equipment, they should be taken out of this environment as soon as possible.

- The necessary unit is called from the emergency contact list and expert support or an ambulance is called.
- Act in accordance with the emergency instruction.

8.4 Onsite and Offsite Notifications Required To Be Made In Case Of Emergency

In case of emergency, action is taken according to Emergency Procedure, Emergency Instruction, Fire Fighting Instruction.

8.5 Procedures for Reporting Accidents

In case of an emergency and/or an accident, it is necessary to remain calm when calling the numbers in the emergency plan and giving information; The area, the building, the caller's contact number, and the type of emergency should be briefly explained to the called person.

It is of great importance that the information to be given at this stage is accurate and understandable, and within the scope of this information, a decision will be made about what the first response will be. Written notifications are made with the Incident / Accident Notification Form specified in annex.

8.6 Coordination, support and cooperation method with official authorities

In any emergency, the response is carried out in coordination with the official authorities. In case of a fire, the local fire department is informed and the fire crew intervenes until the fire crews arrive. In emergencies arising from sabotage and terrorist activities, coordination with local security units is ensured. In cases such as natural disasters, the fire department is contacted if necessary, and coordination with AFAD is provided if necessary. In case of spillage at sea, coordination is ensured by contacting the Main Search and Rescue Coordination Center. In case of work accidents, notifications are made to the Ministry of Labor and Social Security. In case of a possible explosion, fire or emergency in the adjacent facility; first of all, measures will be increased at the facility, and teams will be prepared to assist the neighboring facility.

8.7 Emergency Evacuation Plan For The Evacuation Of The Ship And Vessels From The Port Facility In Case Of Emergency

The emergency evacuation plan is as follows.

Emergency Conditions

The terms that require the emergency departure of ships connected to the port facility maritime systems are stated below.

- Adverse Weather Conditions
- Fire or conditions requiring emergency on board
- Fire or conditions requiring emergency at the port facility area



Doc. No	DLM-TYER-01		
Issue Date	17.08.2022		
Rev. No / Date	4 / 27.11.2023		
Page No	2 of 60		

- Other Reasons
- Fire on the facility or ship located in other facilities
- Acts of Terrorism
- Warfare
- Natural Disasters
- Situations considered necessary by officials
- Pollution
- Disturbance of ship position
- Ship damages
- Medical problems

Preparation For Immediate Dispersion

All emergencies should be reported to the Port Authority officials. If it is determined to a decision regarding the immediate Departure of the ship, the places where the ship can be transported under controlled conditions should be specified by the Port Authority.

In cases where urgent departure is required, the captain and the port facility will initiate the emergency Departure process by mutual agreement and will notify the Port Authority as soon as possible. Considering the severity of the emergency, if possible, a representative from the Port Authority or the Port Master, Port Manager/Operation Officer, Captain, and Maritime Pilot will agree on the time and manner of the departure before it is initiated.

The ship's machinery, steering gear, and casting-off equipment will be made ready for immediate use. All cargo discharging, and ballast operations must be stopped and prepared for departure. The fire circuit will be flooded, and water mist will be used for strategic sections.

If ventilation is required to the atmosphere; engine room personnel must be present, all non-essential receivers must be closed, all precautions of routine operations must be followed, and a warning notice must be issued.

If the necessary emergency response exceeds the terminal facilities, the local police or fire department should be notified immediately.

The decision about departure the ship under control is based on the principle of life safety and will involve the following conditions.

- 1. Sufficiency of tugboats
- 2. The ability of the ship to lift under its own power
- 3. Availability of safe places to proceed or tow a ship in an emergency
- 4. Qualification of firefighting equipment
- 5. Proximity of other ships
- 6. Condition of fire ropes

Fire ropes will be stocked in the bow and quarter of a ship on the seaside, as long as it is in the port facility. The ropes should be lowered to sea level and the part on the board should be tightened by wrapping at least



Doc. No	DLM-TYER-01		
Issue Date	17.08.2022		
Rev. No / Date	4 / 27.11.2023		
Page No	2 of 60		

five turns on the bollard. The part of the rope on the starboard will be taut from the bollard. A cable that can support the rope will be tied just before the eye splice and it will be located three meters above sea level. The eye splice will be stored at this level constantly while the ship is at the port facility.

Emergency Dispersion

If all relevant preparations are examined and deemed appropriate, the ship will be immediately removed from the ship. Emergency separation will be provided by following the steps below in order.

Close coordination and cooperation are required between the Port Facility, Maritime & Port Authority at each stage.

- 1. Giving an alarm
- 2. Giving information about the emergency via telephone and VHF
- 3. Making the initial situation assessment between the Captain and the Port Facility Officer
- 4. Stopping the operation
- 5. Implementation of the port facility and ship emergency plan precautions
- 6. Deterioration of the current situation and the existence of the above-mentioned emergency departure conditions
- 7. Evaluation of the situation between the Captain, Port Facility Officer, Port Authority or Port Master, and Maritime Pilot
- 8. Deciding to immediate departure
- 9. Informing neighboring facilities and other vessels
- 10. Deploying of the tugboats emergency departure around the ship, completing their preparations, and indicating readiness
- 11. The captain completes the arrangement of the ship and implies readiness
- 12. Approval of turning the release hooks on by the authorized person

CAUTION!

THE SHIP EMERGENCY LEAVING PROCESS MUST BE CONSIDERED TO BE APPLIED AS A LAST REMEDY AND THE HOOKS MUST NOT BE RELEASED UNTIL ALL PRECAUTIONS ARE TAKEN

AND THE ABOVE CONDITIONS ARE FOLLOWED

Post Emergency Dispersion

- 1. Towing the ship after the departure process and declaring the place where the ship will be taken
- 2. Transfer of the ship to the allocated area accompanied by tugboats or with its own machine
- 3. Detection of possible damage or deficiency by analyzing the Port Facility
- 4. Evaluation of the time when the Ship and Port Facility will be ready for cargo handling again
- 5. Sharing the problems, if any, that occurred during the emergency departure
- 6. Agreement between the pilotage regarding fire, explosion, and similar emergencies that may occur during loading/discharging, towage agency, and the port facility authorities.
- 7. Considering the weather and sea conditions, tugboats with sufficient tractive force and number equipped to fight fire, quickly move the ship away from the facility and tow it to a safe point.



Doc. No	DLM-TYER-01		
Issue Date	17.08.2022		
Rev. No / Date	4 / 27.11.2023		
Page No	2 of 60		

8.8 Procedures for The Handling and Disposal Of Damaged Dangerous Cargoes And Waste Contaminated By Dangerous Cargoes

Waste Collecting and Handling

According to the types of wastes produced, they are collected separately in waste bins, transported, and stored appropriately. Wastes produced as a result of maintenance activities are also considered within this scope.

If an additional waste class is determined to the existing waste classification, it will be integrated into the system

Waste containers and storage areas should be appropriate for hazardous cargo wastes. The waste storage area should be surrounded, and the floor should be made up of concrete. There should be wastewater collection raceways inside the waste storage area.

Waste Disposal

According to whether the collected wastes are non-hazardous or hazardous wastes, the wastes are sold and removed from the facility with contracted organizations in accordance with legal recovery/disposal methods.

The possibilities of all contractors and carriers within the scope of waste management to transport and/or dispose of wastes with appropriate methods are examined.

It is evaluated in terms of whether they fulfill their legal obligations and the methods of performing waste recycling and disposal processes without harming the environment, if contracting services are received for the transportation, sale, and/or disposal/recycling of wastes.

It is mandatory to keep all records of waste disposal.

Contaminated Packages;

These wastes are empty barrels. When it is produced, it is left in the contaminated packaging area at the landfill, and the Environmental Consulting Firm and the Environmental Management System Officer contact the contracted and licensed firm, and it is sent via the Mobile Waste Tracking System (MoTaT) within the time specified in the legislation. DGSA should be consulted and a "Transport Document" should be prepared and delivered to the transporter for dangerous waste shipments. The vehicle must also be subject to vehicle control.

Contaminated Waste; These wastes are those that do not harm the environment but can be dangerous as a result of the combination of different materials or goods. When it is generated, it is collected in the barrel under the name of the waste at the exit of the production & warehouse and taken to the waste area. The Environmental Consulting Firm and the Environmental Management System Officer contact the contracted and licensed firm, and it is sent via the Mobile Waste Tracking System (MoTaT) within the time specified in the legislation. DGSA should be contacted, and a "Transport Document" should be prepared and delivered to the transporter for hazardous waste shipments. The vehicle must also be subject to vehicle control.



Doc. No	DLM-TYER-01		
Issue Date	17.08.2022		
Rev. No / Date	4 / 27.11.2023		
Page No	2 of 60		

The role of the Environmental Unit in the handling of dangerous cargoes and materials with a risk of leakage:

- The Environmental Officer checks the situation at the leak site.
- In case of serious leaks and spills, the Safety Data Sheet of the flowing/poured dangerous cargo must be obtained before the leakage is checked.
- The Environment Officer decides on the type of activity to be carried out according to the hazard class of the dangerous cargoes and the nature of the substance.
- When necessary, the fire truck is kept ready.
- Leaking dangerous cargoes or wastes are removed from the leakage area when the exit procedures from the door are ready.
- Records regarding leakage and shipment are kept for access when necessary.
- The area where the leak is first detected is also checked by the Environmental Officer and if environmental pollution has occurred, it should be cleaned properly.
- If necessary, appropriate personal protective materials are used during the operation, depending on the nature of the material.
- After the leakage is stopped, every area contaminated by the leak is cleaned appropriately, either by the emergency equipment of the facility or by the Emergency Response Company, depending on the level of the spill.

The general processes and provisions to be followed according to the IMDG Code are as follows:

- After the leak is detected, the relevant area will be surrounded first.
- Unauthorized personnel entry is prevented by surrounding the leak area with a security strip and the relevant units are informed.
- Risk is determined by making a risk assessment.
- The type of leaked or spilled material, the source and amount of the leak are determined. IMDG data and Safety Data Sheet about dangerous goods are provided.
- Required Personal Protective Equipment is provided.
- Appropriate personal protective equipment and materials are provided before responding to the leak.
- Where possible, leakage is limited and its spread is prevented: First of all, it is surrounded by barriers to prevent further spread of leakage.
- Leakage is stopped if possible:
- Leak cleaning processes are initiated:
- Leakage is never cleaned with flammable materials such as sawdust; Dry, neutral absorbent materials such as absorbent kit, sand, sorbent pads are used.
- Absorption is done by adding absorbent substance/material on small amount of liquid spills. In large



Doc. No	DLM-TYER-01		
Issue Date	17.08.2022		
Rev. No / Date	4 / 27.11.2023		
Page No	2 of 60		

spills, a border/barrier is created around it.

• It is prevented that the leaked/spill material mixes with the soil, underground and surface waters.

Waste Disposal

- The salvage packages in which the dangerous goods will be placed and sent for disposal must be UN type approved. The cleaned dangerous cargo is collected in suitable waste bags or boxes and sent to the Temporary Waste Storage Area within the port facility.
- It is delivered to companies with hazardous waste transport licenses to be disposed of in hazardous waste disposal facilities licensed in accordance with the Environmental Law and the regulations related to Waste Disposal and taken out of the port.

8.9 Emergency Drills and Their Records

Drills are planned annually. The records of the drills are kept under the Training Participation Form.

8.10 Information on Fire Protection Systems

Emergency and fire equipment are as follows:

- Fire Hydrants
- Fire Extinguishers
- Fire Cabinets and Fire Hoses
- Fire Alarm Detectors, Emergency Warning Lamps in the Fields
- Electric Fire Pumps
- Diesel Fire Pumps

Emergency documents and supplies:

- Emergency Phone Lists
- Emergency Plan

8.11 Procedures for Approval, Inspection, Testing, Maintenance and Availability Of Fire Protection Systems

Emergency and Fire Equipment:

- **Fire Hydrants:** Controls are carried out according to the Petrol Ofisi control procedures. Fire systems are kept ready at all times in the terminal.
- **Fire Extinguishers:** All fire extinguishers are visually examined and checked monthly. After the control, the extinguishers are marked. During the control, especially dry powder extinguishers are turned upside down and tapped lightly on the base, thus allowing the powder in the tube to move. Otherwise, the powder inside the extinguishers, which remain in the same position for a long time, may settle to the bottom and solidify. If any deficiencies or malfunctions are detected as a result of the control, they are corrected by the relevant responsible persons.
- Control of fire extinguisher cylinders: It will be done by independent third parties authorized by the
 Turkish authorities. Valid certificates and control records received will be kept and maintained by
 Petrol Ofisi Terminal.
- Fire Cabinets and Fire Hoses: It will keep a list of all fire cabinets. The Maintenance Department is



Doc. No	DLM-TYER-01		
Issue Date	17.08.2022		
Rev. No / Date	4 / 27.11.2023		
Page No	2 of 60		

responsible for quarterly checks and tests, monthly checks, repairs and maintenance. Control records will be kept by Petrol Ofisi Terminal.

- **Fire Alarm Detectors, Emergency Warning Lamps in the Fields:** Maintenance will be done on a scheduled basis by the Maintenance Department and all records will be kept by this department..
- **Electric Fire Pumps:** Maintenance will be done on a scheduled basis by the Maintenance Department and all records will be kept by this department.
- **Diesel Fire Pumps:** Maintenance will be done by the mobile team according to the maintenance program and all records will be kept by the Maintenance Department.

Other emergency supplies:

- Emergency Telephone Lists: Petrol Ofisi Terminal is responsible for ensuring that the relevant departments and emergency telephone lists are correct and up-to-date.
- **Port Fire Plan:** It is the responsibility of Petrol Ofisi Terminal or the relevant unit manager to keep the fire plan up-to-date at all times.
- Emergency Safety Signs: The manager of each department or unit manager is responsible for keeping all safety signs at the location of the unit they are attached to. Petrol Ofisi Terminal is responsible for determining "Escape Routes" and "Assembly Places" and posting these documents in appropriate places.

8.12 Precautions To Be Taken In Case Of Failure On Fire Protection Systems

When there is a need for an emergency response and the fire protection systems do not work, the institutions mentioned in Section 8.6 are called and the closest team is informed.

8.13 Other risk control equipment

Fighting sea fires (Ports Regulation Article 32):

- 1) Sea fires that may occur in the port administrative area are intervened by all public and private institutions in accordance with the provisions of the relevant legislation. Fixed and portable fire extinguishers, first aid units and equipment are kept in full, ready and working condition in coastal facilities. (Legislation:Prevention, Extinguishing and Rescue Measures to be Taken Against Fires That May Start on Land, Fires That May Start at Sea, Port or Coast and Reach and Spread on Land, or that may originate on land and reach the Coast, Port and Sea, which was enacted with the Council of Ministers Decision dated 06/8/1975 and numbered 7/10357 About the Regulation)
- 2) Extinguishing fires that may occur in coastal facilities are carried out by fire extinguishing teams equipped with the necessary tools and equipment created in accordance with the relevant legislation. Organizations engaged in tugboat operations also participate in extinguishing activities in line with the instructions of the port authority.

9. OCCUPATIONAL HEALTH AND SAFETY

9.1 Occupational Health And Safety Measures

The main purpose in terms of OHS; all employees are aware of risks and dangers, increase their awareness, act in accordance with the measures taken and defined rules for the prevention of accidents and incidents, and act in accordance with the principles of prevention of pollution. Employees are



Doc. No	DLM-TYER-01		
Issue Date	17.08.2022		
Rev. No / Date	4 / 27.11.2023		
Page No	2 of 60		

obliged to comply with the defined methods regarding occupational health, safety and environmental management processes and the requirements in the documents created, to supervise compliance, and to warn those who do not comply with the rules in case of non-compliance.

- Operations will only be carried out by trained and responsible personnel.
- In case of bad weather conditions (sea, rainy, windy weather), the personnel will pay maximum attention to the operations.
- The Basic Personal Protective Equipment Symbols that must be used as a minimum are as follows:

SAFETY HELMET	EARPLUGS	GLASSES	Work- Clothin	g Work Shoe	Gauntlet	Life-Jacket
0		00	M			

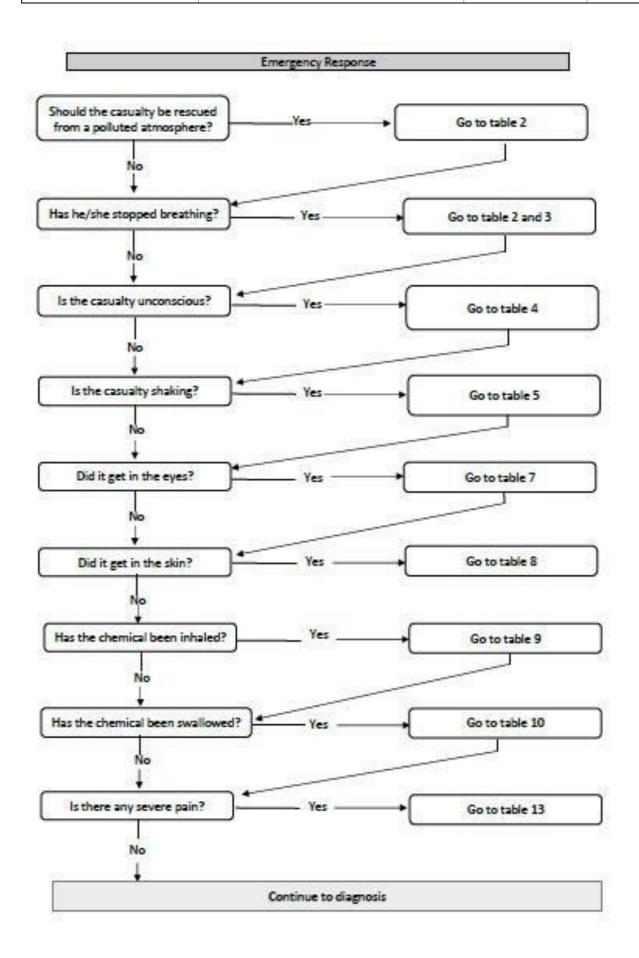
THE USE OF MFAG

Medical first aid guide (MFAG) for accidents involving dangerous goods is used as a reference in the diagnosis and first treatment of chemical poisonings..

The MFAG itself gives an overview of possible toxic effects that may be encountered. The treatment known in this Guide is set out in the appropriate tables and is even more comprehensive in the relevant sections of the appendices. The treatments in this guide address the accidental consequences of transporting dangerous goods. Accidental ingestion of toxic substances is rare. The guideline does not cover intentional swallowing. Minor accidents involving chemicals do not usually cause serious effects, provided appropriate first aid measures are taken. While the number of serious accidents reported is small, accidents involving chemicals that are toxic or corrosive can be dangerous and should be considered potentially serious until the affected person has fully recovered and conversely medical information is available.

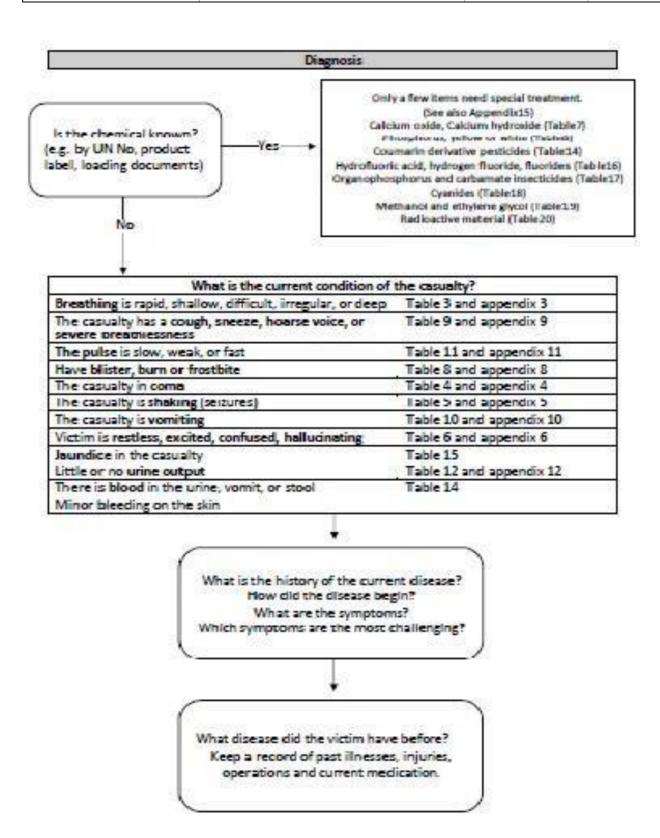


Doc. No	DLM-TYER-01	
Issue Date	17.08.2022	
Rev. No / Date	4 / 27.11.2023	
Page No	2 of 60	





Doc. No	DLM-TYER-01	
Issue Date	17.08.2022	
Rev. No / Date	4 / 27.11.2023	
Page No	2 of 60	





Doc. No		DLM-TYER-01	
Issue Da	te	17.08.2022	
Rev. No	/ Date	4 / 27.11.2023	
Page No		2 of 60	

9.2 Information on Personal Protective Clothing and Procedures for Their Use

Our company's Protective Equipment Usage Principles Procedure is applied for the use of personal protective clothing.

Personal Protective Devices of Response Teams

Level A

Usage area: Situations where the skin, breathing, eyes and etc. need to be protected in a high standard – gas proof

Positive pressured Tube Breathing Apparatus – SCBA

Protective clothing against the chemicals

Gloves which are chemical proof from inside.

Gloves which are chemical proof from outside.

Boots or long boots, chemical proof, with steel heels.

Thermal underwear, long sleeve and cuffed

Hard Cover

Long sleeved

Double sided wireless connection (No spreading sparks)

Level B

The minimum level needed for the entry and exit to the scene, rather for the liquids to be spilled or scattered.

Positive pressured Tube Breathing Apparatus – SCBA

Protective clothing against the chemicals

Gloves which are chemical proof from inside.

Gloves which are chemical proof from outside.

Boots or long boots, chemical proof, with steel heels.

Hard Cover

Double sided wireless connection (No spreading sparks)

Face mask

Level C

Used when the chemicals in environment are known, when the concentration is decided, when it is decided that the skin and eyes will not get harmed. However continuous measure should be done.

Full mask, air cleaning filter

Protective clothing against the chemicals

Gloves which are chemical proof from inside.



Doc. No	DLM-TYER-01	
Issue Date	17.08.2022 4 / 27.11.2023	
Rev. No / Date		
Page No	2 of 60	

Gloves which are chemical proof from outside.

Boots or long boots, chemical proof, with steel heels.

Hard Cover

Double sided wireless connection (No spreading sparks)

Face mask

Level D

Work clothes (emergency intervention team).

Requires long sleeved and security shoes/boot. Other Personal protection equipment changes due to the condition of the event. If a problem is to occur about the skin, entries to the scene with these kinds of clothes should not be done.

9.3 Closed Area Entry Permit Precautions and Procedures

This procedure covers the work to be done indoors and the actions to be taken during this work.

Closed Space: Areas with a limited volume that are completely or partially enclosed, with a limited amount of air and designed as a workplace are called "closed environment". Areas with restricted entrances and exits that are not designed for continuous operation are considered closed areas.

1. Procedure:

Indoor Work:

- Before working in closed areas, the work permit is filled and an application is made to the OHS unit with the information of the personnel who will perform the work.
- Before starting to work in the relevant area, the measurement is made and it is checked whether there is a risky situation in the work.
- If there is not any non-compliance after the controls, the relevant personnel with the appropriate PPD may enter into the work area with the approval of the OHS unit.
- The operation is followed by at least 1 attendant throughout the relevant study.
- There is an active communication between the working team and the companion throughout the work.
- The work is continued by making measurements in periods to be determined according to the risk of the area.
- Under no circumstances, personnel without appropriate PPE are not allowed to enter the closed area.

PPE to be used indoors

Breathing Apparatus: Appropriate Breathing apparatus protective equipment must be selected for all workers as soon as the indoor atmosphere is analysed. Air tube mask, air tube escape mask and



Doc. No	DLM-TYER-01 17.08.2022	
Issue Date		
Rev. No / Date	4 / 27.11.2023	
Page No	2 of 60	

combination of line fed system, air purifying masks and regular escape masks can be used as the recommended breathing apparatus types for those who will work indoors.

Protective Clothing: Protective clothing is determined by the OHS unit according to the risk in the closed area. It can be a full chemical coverall as well as a mask, hard hat and work shoes.

Communication Equipment: According to the risk in the environment, communication equipment conforming to the ATEX directive or normal communication equipment can be used..

Safe Working Recommendations

- Do not work in closed environments with less than 19.5% oxygen, more than 2% methane, more than 0.5% carbon dioxide and other dangerous gases in the air.
- If necessary, limit the work area to protect workers from the negative effects of air deterioration, heating and oxygen depletion.
- Air streams with reduced oxygen content or polluted by the mixing of flammable, combustible and other harmful gases or that become too hot should be vented immediately and in the shortest possible way.
- Compressors, ventilators that provide ventilation and all parts of the aspirators that provide ventilation must be equipped with the necessary mechanisms.
- While conducting risk assessment in the workplace, the risks arising from the explosive atmosphere, the possibility of the formation of an explosive atmosphere and the permanence of this environment should be examined and regions should be determined accordingly.
- In all operations with metal fumes, it is necessary to work in a well-ventilated environment. The best way to protect against smoke should be good ventilation at the smoke source..
- The harmful gases, smoke and vapors in the polluted air in the indoor environment are kept in activated carbon filters, thus preventing the pollution of the working environment air.
- It should not be started to work in closed environments without checking whether precautions (for example, a ladder placed properly and securely at the mouth of the tank) are taken in order to get out easily and safely in closed environments such as tanks, warehouses, large diameter pipes.
- A tank containing flammable liquid also leaves gas after it is emptied. Even waiting for a long time or washing and cleaning cannot completely clean the explosive gas. In this case, it may explode from a small spark during welding. To prevent this, the explosive gas must be completely removed from this environment. This is achieved by cleaning the inside of the tank with inert gases such as argon or nitrogen.

The "Confined Area Operation Control Form" is applied at the terminal and the relevant records are kept for at least three years. Personnel who have been working at our terminal for less than six months are not allowed to enter closed areas. Records of entry permits to closed areas are kept for at least three years.



Doc. No	DLM-TYER-01	
Issue Date	17.08.2022	
Rev. No / Date	4 / 27.11.2023	
Page No	2 of 60	

10. OTHER MATTERS

10.1 Validity of Dangerous Cargo Conformity Certificate

Dangerous Goods Conformity Certificate of the Terminal is valid until 20.12.2023

10.2 Tasks defined for Dangerous Goods Safety Advisor

As stated in Article 2.6

10.3 Matters for Those Carrying Dangerous Cargoes That Will Arrive/Leave The Port facility By Road

Vehicles arriving at our terminal for the purpose of transporting dangerous goods by road must first comply with the technical conditions determined by the Petrol Ofisi Land Transportation Directorate and approved by the Petrol Ofisi Health and Safety Environment Unit.

Mandatory documents that must be present in the vehicles are the ADR conformity document, the vehicle's vehicle card, and the vehicle's license. The documents that drivers should have are driver's license, SRC 5 (dangerous goods licence) certificate, driver's Psychotechnical report, health report and ADR Written Instructions

Drivers who cannot declare these documents will not be taken to the terminal with their vehicles. Whether the vehicles have these documents or not, whether the timed ones are expired or not, is done through the Oracle system.

Every vehicle entering the Petrol Ofisi Terminals is constantly controlled at the terminal entrances and exits.

Even if there is no documented deficiency in the controls, the vehicles will not be taken to the terminal if there is a deficiency in the physical controls.

Drivers who have not received the Terminal orientation training in the terminal will not have the opportunity to fill their vehicle.

The speed limit within is specified as a maximum of 20 km/h.

Tankers to be filled at the terminal are controlled for the issues stated below and if vehicles that are deficient in these controls will not be filled:

The personal protective equipment of the drivers during the filtration process before the filling,

Whether the fire extinguishers in the vehicle are full and in good condition,

Whether the ADR labels of the tankers are complete,

Whether the vehicles are operationally suitable for filling.

10.4 Matters for those carrying dangerous cargoes that will arrive/leave the port facility by sea

If a ship participates in an operation related to the transportation or handling of dangerous goods in the port area, a special sign that can be seen day and night will be used.



Doc. No	DLM-TYER-01	
Issue Date	17.08.2022	
Rev. No / Date	4 / 27.11.2023	
Page No 2 of 60		

The reason for using the day or night signal is to inform the maritime traffic and personnel within the port area about the increased danger due to the presence and handling of dangerous goods. The signals and signs to be used are as follows:

- Daytime: "B" flag (I am taking, unloading or carrying dangerous cargo) and
- At night, strobeless red light, visible from 360°

10.5 Additional matters to be added by the port facility

Prohibited Actions

- 1) In the approach channels of coastal facilities, berthing and mooring areas and anchorage areas; Fishing, sailing, rowing or other water sports activities and swimming are prohibited.
- 2) Boats for sports, leisure and entertainment purposes must navigate at a speed that will not interfere with the activities of other ships and sea vehicles and will not damage the limited area in the port area and in the bays. The Port Authority determines the appropriate speed limit when and where it deems necessary.
- 3) Ships and marine vehicles arriving or leaving the buoy to be moored, and ships and marine vehicles other than those used in port facility services cannot pass between buoys and buoy lines.
- 4) Ships and marine vessels cannot be moored or berthed to places that do not have a port facility operation permit and to places that are not operated or owned by any institution/organization. However, the Administration may make temporary arrangements for the facilities it deems appropriate in case of emergency.
- 5) Ships and marine vehicles that have excessive trim or dangerous inclination, and that have the risk of environmental pollution due to any damage, ships and marine vehicles that do not have the documents related to towing and carrying dangerous cargo but carry dangerous goods can be transferred to the coastal facilities without the permission of the port authority. cannot approach or leave.

Other matters subject to the permission of the port authority

- 1) Before the construction of coastal structures and aquaculture production areas to be carried out after the necessary permits and approvals are obtained from the relevant institutions/organizations, the relevant persons shall obtain permission from the port authority to start the activity.
- 2) It is obligatory to obtain permission from the port authority before buoying, diving, seabed and underwater studies, seabed dredging and similar activities. Ships and marine vehicles used in such activities show the daytime signs and sound signals with a light in accordance with the legislation.
- 3) It is obligatory to obtain permission from the port authority before buoying, diving, seabed and underwater studies, seabed dredging and similar activities. Ships and marine vehicles used in such activities show the daytime signs and sound signals with a light in accordance with the legislation.
- 4) It is obligatory to request permission to the port authority at least 15 days before for races that will



	Doc. No	DLM-TYER-01	
	Issue Date	17.08.2022	
	Rev. No / Date	4 / 27.11.2023	
	Page No	2 of 60	

- start from one port administrative area and end at another port administrative area, and at least 7 days before for other competitions and activities.
- 5) It is obligatory to request permission to the port authority at least 15 days before for races that will start from one port administrative area and end at another port administrative area, and at least 7 days before for other competitions and activities.
- 6) Races and similar activities or organizations cannot be held in the administrative area of the port unless permission is obtained from the port authority.
- 7) Water sports to be held in the administrative area of the port are carried out within the scope of the Regulation on Sportive Activities for Tourism Purposes and other relevant legislation published in the Official Gazette dated 23/2/2011 and numbered 27855. The powers of the port authority to ensure the safety and security of life, property, navigation and environment related to water sports for tourism purposes are reserved. The port authority is authorized to make all kinds of restrictions in these activities and to stop these activities, taking into account the safety and security of life, property, navigation and the environment..
- 8) Unless the permission of the port authority is obtained, other ships and marine vehicles cannot aboard the ships and marine vehicles located at anchor or in coastal facilities. The abode of agency and supply engines, public vessels, refueling vessels, water tankers and port facility service vessels is outside the scope of this paragraph, and these types of vessels carry out their services in coordination with the coastal facilities operators, with the knowledge of the port manager.
- 9) The ship's captain or agent who will supply fuel, oil and water notifies the relevant port authority before the supply operation.
- 10) Ships and marine vessels in the port areas unless permission is obtained from the port authority; repair, blasting and painting, welding and other hot work cannot be carried out to sea lifeboat and/or boat lowering or other maintenance work. If the ships and marine vehicles that will carry out these works are in the port facility, they must coordinate with the port facility management.
- 11) Coastal facilities located in the administrative area of the port make a notification to the Naval Forces Command Navigational Hydrography and Oceanography Department for their geographical location to be recorded on the relevant sea maps.
- 12) Ships and marine vessels cannot change their anchorage areas without permission from the port authority. However, those who cannot stay where they are due to adverse weather and sea conditions can leave their places and anchor at safer anchorage areas. Those concerned shall notify the port authority as soon as possible. The regulation regarding the implementation of this paragraph is made by the relevant port authority in places where there is a ship traffic services center.
- 13) Ships and marine vehicles that will not carry out any activity in the coastal facilities but anchor in the anchorage areas due to force majeure reasons such as adverse weather conditions and situations that may endanger navigation, life, property, and environmental safety, shall immediately notify the relevant port authority and/or the pilotage organization. The regulation regarding the implementation of this paragraph is made by the relevant port authority in places where there is a Ship Traffic Services Center.
- 14) Limbo activities in the port administrative area are subject to the permission of the port authority.
- 15) The towing process is carried out with the permission of the port authority within the framework of the procedures and principles determined by the Administration.

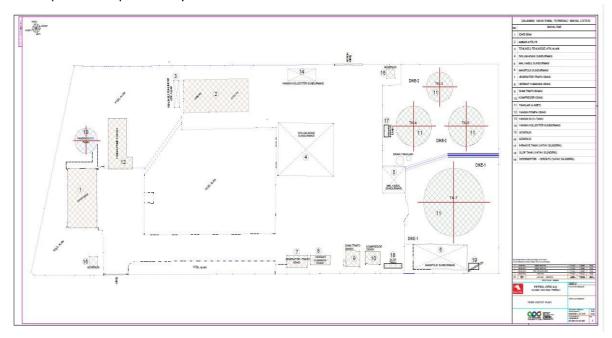


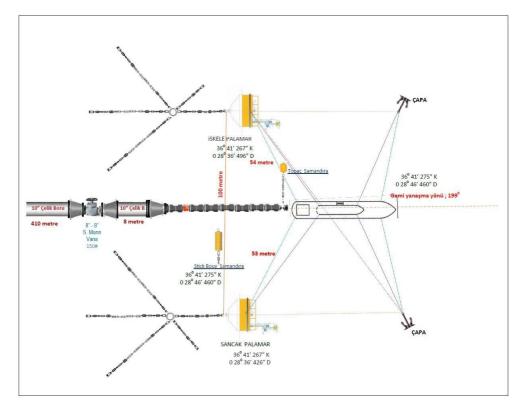
Doc. No	DLM-TYER-01	
Issue Date	17.08.2022	
Rev. No / Date	4 / 27.11.2023	
Page No 2 of 60		

- 16) Gearing and mooring requirements and related arrangements at each port are made by the port authority, operating procedures and principles are determined by the Administration.
- 17) Providing pilotage services to ships and marine vehicles that do not have permission to berth at the coastal facilities, and to ships and marine vehicles that do not have a port exit certificate or an anchoring order is subject to the permission of the port master.

ANNEXES

1- General site plan of the port facility








Doc. No	DLM-TYER-01	
Issue Date 17.08.2022		
Rev. No / Date	4 / 27.11.2023	
Page No	2 of 60	

2- Photos of the port facility





Doc. No	DLM-TYER-01	
Issue Date	17.08.2022	
Rev. No / Date	4 / 27.11.2023	
Page No	2 of 60	

3- Emergency Contact Points and Contact Information

	EMERGECNY CONTACT LIST	
Name - Surname	Role	Mob. Phone
Ulvi KILIÇ	POAȘ SALES DIRECTOR	(553) 370 75 63
Mustafa E. YEŞİLDAL	POAŞ HSEQ DIRECTOR	(530) 940 94 33
M. Serkan ERGİN	POAŞ AVIATION MAN.	(532) 436 04 12
Cem Volkan SÖNMEZ	POAŞ AIR OP. MAN.	(533) 740 20 97
Levent BORA	SOAŞ AVIATION MAN.	(533) 725 33 86
Cem TARIK	SOAŞ OPERASON DIRECT.	(553) 394 60 54
Turan DEMİR	SOAŞ 1. REGIONAL MAN.	(553) 668 78 49
Tahsin KAYNAK	SOAŞ HSEQ DIRECTOR	(530) 917 60 23
Fırat ANAKÖK	SOAŞ SAFETYENG.	(553) 668 78 51
Görkem GÜMÜŞ	SOAŞ HSEQ DIRECTOR	(531) 883 30 30
Doğan DOĞANER	DGSA	(532) 111 86 43
Hicri ABACI	DALAMAN AIRFIELD OCCUPATIONAL DOC.	(532) 675 02 00
Önder BATTAL	DALAMAN AIR HSE CONSULTANT	(507) 155 84 14
District Governorship of DALAMA	AN	0252 6925011
Airport Local Authority		0252 7925011
Public Prosecution Office		0252 6925351
Airport Base Command		0252 7925258
Naval Air Base Command		0252 7925550
Gendermerie Command		0252 6925285
Airport Fire Department Interphone		2222
Dalaman Municipilaty Fire Dep.		110
Dalaman Police Dep.		0252 692 2701
Airport Police Commissioner		0252 792 5555 2400
Göcek Port Authority		0252 645 2393-645 24 94
Police Dep. Main Entrance Interphone		4116
Police Emergency		155
Electric Failure/Blackout Interphone		3674
Airport Doctor Interphone		3570-3571
DALAMAN SSK HOSPITAL		0252 692 5026 -692 1855
DHMİ Airfield Manager Interphone		3200 3201
DHMİ Telephone Switchboard		0252 792 5291
DHMİ Sentinel Airport Manager		3400
YDA AIRFIELD Manager		0252 792 5555



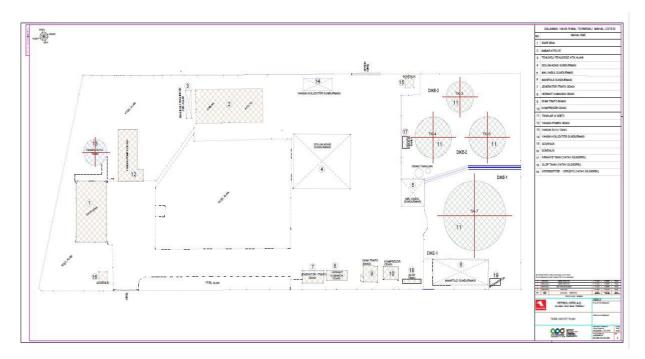
Doc. No	DLM-TYER-01
Issue Date	17.08.2022
Rev. No / Date	4 / 27.11.2023
Page No	2 of 60

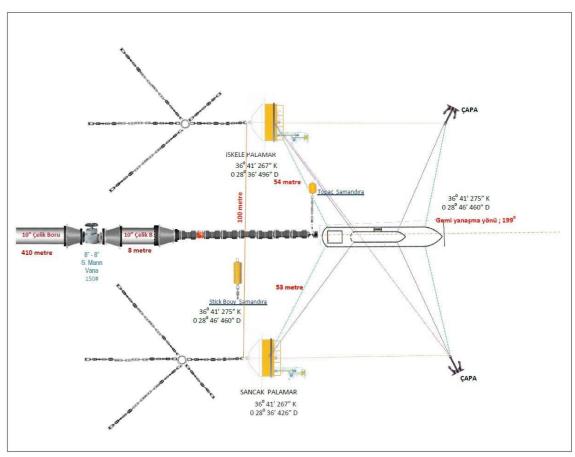
Er	mergency	coordinato	or		Deputy coordinator			
N	ame	Tel		N	Name Tel			
TURAN	N DEMİR	553 668 78 49		ALPTEKİN GÖNCÜ		505	5 834 92 93	
	Fire fighting team					Depu	ty	
#	N	lame	Tel		Name		Tel	
Team leader	B. MU	RAT AKKUŞ	507 3	97 23 17	ANIL AYBEY		530 159 22 48	
İnitiate	BAYRAM	KARADUMAN	545 4	13 27 91	GALİP CAN S	ANDIRAZ	544 692 47 20	
İnitiate	HASAN H	İLMİ ÇALIK	546 4	75 20 49				
	Firs	t aid team	1		Deputy			
#	N	lame		Tel	Nam	ie	Tel	
Team leader		İP KARACA	542 3	77 09 88	KENAN Ş	SAHİN	544 478 9928	
İnitiat	e DİNÇI	ER ÇAĞATAY	532 2	00 41 82	ALİ ÖZTÜRK		545 870 79 01	
İnitiate	e BUR.	BURAK DURAL		52 94 82				
	Search a	ind rescue	team		Deputy			
#	٨	lame		Tel	Name		Tel	
Team leader	- ALI	PER ŞEN	495 1	5 48	A. GALİP SANDIRAZ		535 218 62 61	
İnitiate	COTT	EM UYSAL	546 6	46 64 63	M. HAKAN DURMUŞ		541 877 16 59	
İnitiate	MEVLÜ	ÚT KÜRRECİ	RRECI 533 079 48 01					
	Prot	ection tear	m			Depu	ity	
#	١	lame		Tel	Nam	ie	Tel	
Team leader	- НАКА	N ARIKAN	542 7	79 10 22	CANFER I	KARAKURT	538 092 94 29	
İnitiate	ÖZKAN	I DEMİRKOL	546 79	8 24 51	ERDOĞAN CAN ÖZKUL		545 694 48 48	
İnitiate	BURA	(KORAL	538 6	21 56 76				
Evacu	ation and	communic	ations	officer	Deputy			
#	N	lame		Tel	Name		Tel	
Team leader	. ALPTE	KİN GÖNCÜ	505 834 92 93		SELAHİ DURAN		536 789 80 68	
		C	Other a	irlift pers	sonnel			
#	# Name Po				osition Tel			
1	BURCU ADALI HSSE E				INEER	53	38 989 64 95	



Doc. No	DLM-TYER-01
Issue Date	17.08.2022
Rev. No / Date	4 / 27.11.2023
Page No	2 of 60

4- General Layout Plan of the Areas where Dangerous Cargoes are Handled

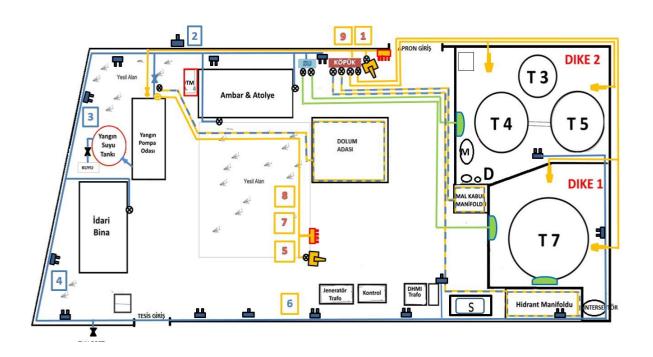




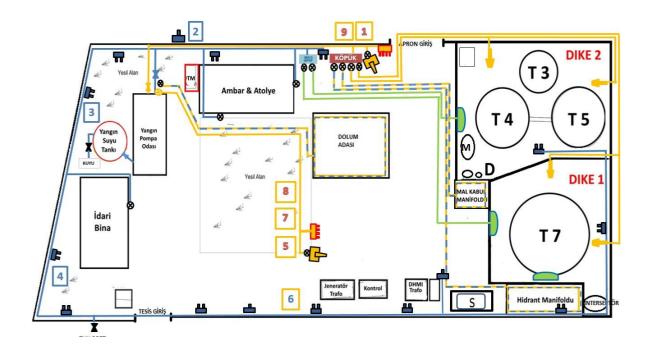


Doc.	No	DLM-TYER-01			
Issue Date		17.08.2022			
Rev.	No / Date	4 / 27.11.2023			
Page	No	2 of 60			

5- Fire Plan of the Areas where Dangerous Cargoes are Handled



6- Overall Fire Plan of the Facility

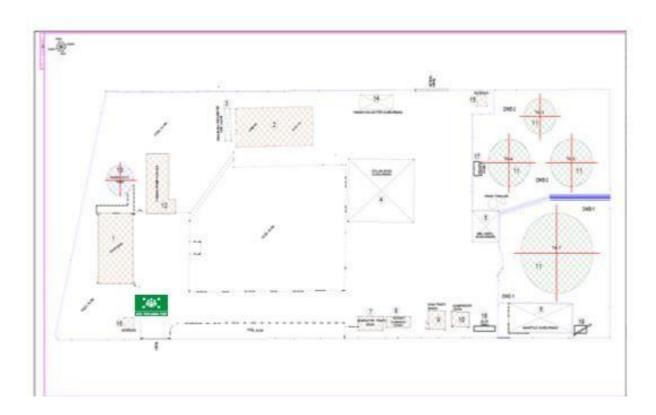


7- Emergency Plan
Emergency Plan is prepared already.



Doc. No		DLM-TYER-01			
	Issue Date	17.08.2022			
	Rev. No / Date	4 / 27.11.2023			
	Page No	2 of 60			

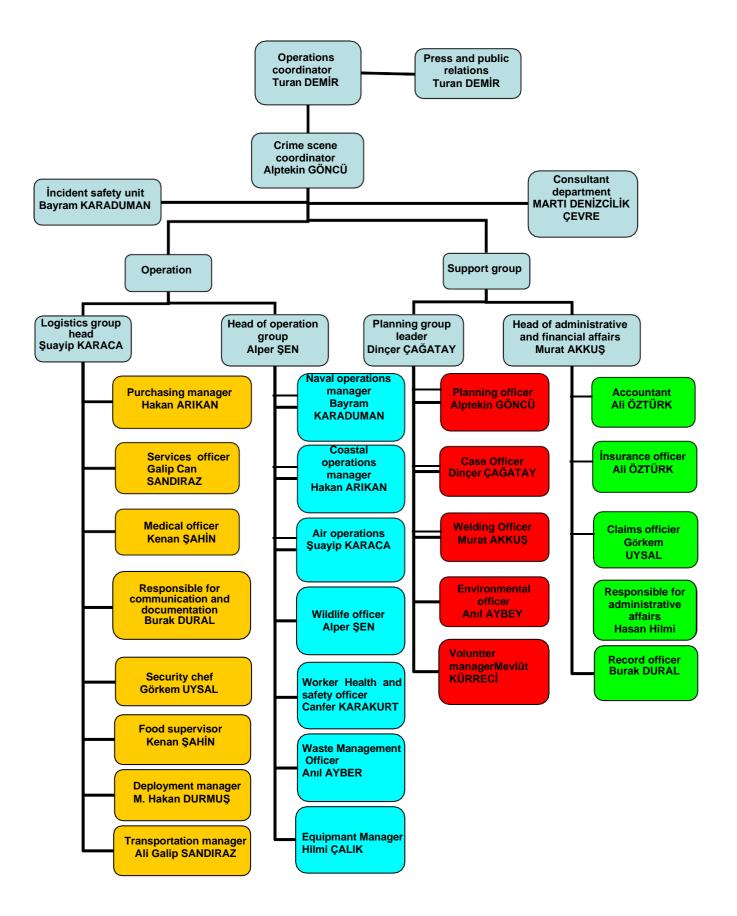
8- Emergency Muster Points Plan





Doc. No	DLM-TYER-01
Issue Date	17.08.2022
Rev. No / Date	4 / 27.11.2023
Page No	2 of 60

9- Emergency Management Chart





Doc. No	DLM-TYER-01			
Issue Date	17.08.2022			
Rev. No / Date	4 / 27.11.2023			
Page No	2 of 60			

10- Dangerous Cargoes Handbook

Available

- 11- Leak areas and equipment, entry/exit drawings for CTU and Packages Not applicable
- 12- Inventory of Port Service Ships Not applicable
- 13- Sea coordinates of the administrative borders of the Port Authority, anchorage areas and the pilot's disembarkation/embarkation points

Dalaman terminal area is under control of Göcek Port Authority. Ship can drop anchor in safe area near by the CBM with permision of Port Authority. Göcek Port anchorage areas are as below;

The anchorage area of dangerous goods carrying ships, the coordinates of this marine space are presented below.

- 1) 36° 43′ 30" N 028° 57′ 06" E
- 2) 336° 43′ 18" N 028° 57′ 12" E
- 3) 36° 43′ 12" N 028° 56′ 54" E
- 4) 36° 43′ 24" N 028° 56′ 48" E

Port area boundaries

Göcek eastern border 36 30.00 N - 028 54.40 E

Göcek western border 36 40.00 N - 028 32.40 E

Pilot position

36 41.40 N - 028 43.80 E

14- Emergency response equipment against marine pollution in the port facility

EKİPMAN ADI	ÖZELLİKLERİ	MİKTAR	
SOLID BARRIER SEAGULL	FREBOARD 33 CM.	150 METER	
SORBENT BARRIER	SEAGULL /20 CM. DIAMETER	750 METER	
OİL SKİMMER	DRUM TYPE SKIMMER	1 piece	
PRESSURE WASHER	TEKDEM/220 BAR/ 100 C.	1 piece	
GAS MEASURING DEVICE	DRAGER	1 piece	
LIFE VEST		9 pieces	
TYVEK JUMPSUIT	SEAGULL/ STANDARD	50 pieces	
GLASSES	STANDARD	10 pieces	
glove	STANDARD	30 pieces	
RAINCOAT	STANDARD	14 pieces	
HELMET	STANDARD 3M	10 pieces	
GASMASK	DRAGER/X-PLORE 3300/HALF FACE	10 pieces	
GREENHOUSE NYLON		2 pieces	
BUOY		7 pieces	
RADIO	COBRA/MRHH/125 EU 3 W (VHF)	4 pieces	



Doc. No	DLM-TYER-01
Issue Date	17.08.2022
Rev. No / Date	4 / 27.11.2023
Page No	2 of 60

ANCHOR	SEAGULL / 45 KG / SET	7 pieces
ROPE	20 MM	200 METER
CHAIN	10 MM	70 METER
INTERVENTION SHOES		10 Double
HOSE	2"	50 METER
TICKET		10 pieces
PLASTIC BOTTLE	120 LİTER	30 pieces
DETERGENT		10 pieces
GENERATOR	15 KWA-AKSA	1 piece

15- Personal protective equipment (PPE) usage map

All PPE used during Petrol Ofisi A.Ş operations are kept and used in accordance with the provisions of the personal protective equipment regulation and the regulation on the use of personal protective equipment in the workplace. In addition, ORT-T-018 Personal Protective Equipment Instruction and Personal Protective Equipment Usage Principles Procedure are complied with. PR.SEÇG-K.070 procedure is used to determine the PPE conditions and to protect the health and safety risks of the employees.



Doc. No	DLM-TYER-01			
Issue Date	17.08.2022			
Rev. No / Date	4 / 27.11.2023			
Page No	2 of 60			

EK-2 PERSONAL PROTECTIVE EQUIPMENT WITH MINIMUM TERMINAL

	Antistatic / ex work clothes	Work shoose	Helmet	Goggles	Glove	Earplug	Gasmask (half face mask)	Dust Mask	Welder goggles	Parachute type safety belt	Life vest
Base fiilin/ senior fiiling	√	√	√	√	√	×	×	×	×	√	×
Storehous	✓	✓	√	✓	√	×	×	×	×	×	×
Purificaiton plant	✓	√	√	√	✓	×	×	×	×	×	×
Maintenanc e	✓	√	√	✓	✓	×	×	×	×	×	×
Pier operation	✓	✓	√	✓	✓	×	×	×	×	×	✓
Fiiling/ drain	✓	✓	√	✓	✓	×	×	×	×	×	×
Buoy operation	✓	✓	√	✓	√	×	×	×	×	×	✓
Heat center	✓	✓	√	✓	✓	×	×	×	×	×	×
Admin,stra tive buildings and offices	×	×	×	×	×	×	×	×	×	×	×
Rock oil store	✓	√	✓	√	✓	×	×	×	×	×	×
Field wide (Zone zone)	✓	√	✓	√	✓	×	×	×	×	×	×
Transforme r	✓	✓	√	√	✓	×	×	×	×	×	×
Fire pump and generator	✓	✓	✓	✓	✓	×	×	×	×	×	×
Laboratort works	✓	√	×	✓	✓	×	×	×	×	×	×

PPE should be user

No need tu use a PPE. Risk analysis /can be used when a work permit is required



Doc. No	DLM-TYER-01
Issue Date	17.08.2022
Rev. No / Date	4 / 27.11.2023
Page No	2 of 60

16- Dangerous Cargo incidents notification form

Issue number- Date							
Company / Institution							
Sender		CONTACT INFORMATION					
as required							
PORT FACILITY	PORT FACILITY						
"DANGEROUS CAR	"DANGEROUS CARGO						
NOTIFICATION"DATE:							
1. When the accident occurred,							
2. If the accident is known, how it occurred and the reason,							
3. The place where the accident occurred (port facility and/or ship), its position and area influence, ç) Information (name, flag, IMO number, owner, operator, cargo, if any) of the shiinvolved in the accident. and amount, captain's name and similar information),							
4. Meteorological	4. Meteorological conditions,						
5. UN number of the dangerous cargo, proper transport name (based on the legislatiospecified in the definition of dangerous cargo) and amount,							
Hazard class of the dangerous cargo or sub-hazard division, if							
any, Packing group of the dangerous cargo, if any,							
Additional risks of	Additional risks of the dangerous cargo, such as marine pollutants, if						
any, Sign and label details of the dangerous cargo,							
The characteristics and number of the package, cargo transport unit and tanker in which thdangerous cargo is transported,							
Manufacturer, sen	der, carrier and receiver of dangerous o	cargoes					
6. The extent of the damage/pollution,,							
7. Number of dead and injured in the accident (if any),							



Doc. No	DLM-TYER-01
Issue Date	17.08.2022
Rev. No / Date	4 / 27.11.2023
Page No	2 of 60

8. How the accident was intervened,	
9. From which organizations help is requested,	
10. Other ships or neighboring facilities that may be affected by the accident,	
FORM PREPARED BY:	
Name and surname :	
Mission:	
Signature :	

- 17- Control results notification form for dangerous cargo transport units (CTUs) Not applicable
- 18- Other required annexes Not applicable
- 19- Dangerous Goods Handling Guide Additional Cargo Notification (If necessary) Not applicable